

Acasta European Insurance Company Limited Focus Holdings (Gibraltar) Limited

Solvency & Financial Condition Report

For year ended 31st December 2018

Contents

Con	tents	2
Exe	cutive Summary	3
Α.	Business & Performance	5
1	Business	5
2	Underwriting Performance	6
3	Investment Performance	7
4	Performance of Other Activities	8
5	Any Other Information	8
В.	System of Governance	9
1	General Information on System of Governance	9
2	Risk Management System including ORSA	12
3	Internal Control System	14
4	Internal Audit Function	15
5	Actuarial Function	16
6	Outsourcing	16
7	Adequacy of the System of Governance	18
C.	Risk Profile	19
1	Underwriting Risk	19
2	Market Risk	20
3	Credit Risk	22
4	Prudent Person Principle	23
5	Liquidity Risk	23
6	Operational Risk	23
7	Other Material Risks	24
D.	Valuation for Solvency Purposes	25
1	Assets	25
2	Technical Provisions	28
3	Other Liabilities	35
4	Alternative Methods for Valuation	37
5	Any Other Information	37
E.	Capital Management	38
1	Own Funds	38
2	Solvency Capital Requirements & Minimum Capital Requirements	39
3	Non-Compliance with the MCR and Non-Compliance with the SCR	41
4	Any Other Information	41
F.	Quantitative Reporting Templates	42

Executive Summary

HIGHLIGHTS

- Company Solvency II Capital Requirement ('SCR') coverage of 132.5% as at 31 December 2018. This is an increase from 117% as at 30 September 2018.
- Written business increased by 16% during the year.
- The Company entered into a number of quota share reinsurance agreements to support the growth in business.
- The Shareholders injected £5m of additional capital.
- The Company is in a strong position to take advantage of good quality, profitable opportunities to grow the business thereby reinforcing its resilience to any future volatility.

This report relates to the Group which is made up of Focus Holdings (Gibraltar) Limited ('FHGL' or 'the Group'), an insurance holding company, and Acasta European Insurance Company Limited ('AEICL' or 'the Company'). AEICL is a 100% subsidiary of FHGL. The purpose of this report is to satisfy the public disclosure requirements under the Financial Services (Insurance Companies) (Solvency II Directive) Act (the Solvency II Act in Gibraltar) including the Delegated Regulations of the European Parliament. The elements of the disclosure relate to business performance, governance, risk profile, solvency and capital management.

This report is an updated version of the 2018 Solvency and Financial Condition Report ('SFCR') following the completion of the 2018 statutory GAAP audit and the AQRT S23.01 audit which also included the SII balance sheet, SCR and Minimum Capital Requirement ('MCR'). It incorporates the resultant adjustments to the final financial and solvency positions. The majority of changes have been made to sections D and E of this report.

The original 2018 SFCR reported an SCR coverage of 164%. The decrease is due primarily to the removal from technical provisions of a contingent debtor. The Board feels that the outcome is too uncertain at this time for it to be included.

AEICL is the driver of the Group's performance. During 2018 the business continued to grow by offering a diversified range of niche products of low volatility in a range of territories where the Company is able to differentiate itself by service rather than price alone. The Company has cancelled those books of business which have contributed to either a deterioration of claims experience, greater volatility or have longer term uncertainty.

The integrity of financial and solvency reporting improved during 2018 and the Board has confidence that the management information produced is an accurate reflection of the Company's position.

The Company's policy, in line with a prudent approach to business, is to use at least the external actuary's reserve best estimates in the management accounts and solvency calculations. The reserve review as at December 2018 resulted in a need to increase reserves in some areas. As noted above the Company has also been subject to a full external audit of the figures going into this Solvency and Financial Condition Report.

Although 2018 has been volatile, the Company now has a strong portfolio of profitable books, robust reserves and sufficient capital to enable it to grow and prosper. At a strategic level, growing the Company will increase its resilience to any future volatility. No dividends are forecast in the business planning period.

We continue to seek good quality, profitable business through well managed business producers in order to meet our growth plans.

We continue to employ strong governance procedures with the assistance of our outsourced specialist partners, Robus Risk Services (Gibraltar) Ltd ('RRS') (insurance management), Mazars (actuarial services), PricewaterhouseCoopers (internal audit) and J Safra Sarasin (formerly Lombard Odier Darier Hentsch) (investment management).

We continue to strengthen the corporate governance framework including the risk management function. The Boards are committed to ensuring that the Group's business is managed in a risk-focused manner at all times. The risk management philosophy is an integral part of its business culture and the decision-making processes and drives the manner in which the Group seeks to achieve its objectives. The governance and risk frameworks are detailed in this report. There have been no significant changes in the reporting period.

The Board has implemented plans to enable trading to continue with the least interruption, and to ensure servicing of existing policies and the protection of customer outcomes, post Brexit.

Keith Wardell Chief Executive Officer Acasta European Insurance Company Limited Date: 13th September 2019

A. Business & Performance

1. Business

- 1.1. This report relates to Focus Holdings (Gibraltar) Limited ('FHGL') and Acasta European Insurance Company Limited ('AEICL' or 'the Company'). AEICL is an insurance Company licensed in Gibraltar and limited by shares.
- 1.2. FHGL is a non-regulated holding company domiciled in Gibraltar. Group supervision is carried out by AEICL's regulator:

Gibraltar Financial Services Commission PO Box 940 Suite 3, Atlantic Suites Gibraltar Tel: +350 200 40283 www.fsc.gi

1.3. FHGL and AEICL's external auditor is:

RSM Gibraltar Limited 21 Engineer Lane Gibraltar GX11 1AA https://www.rsm.global/gibraltar

FHGL and AEICL prepare their audited financial statements in accordance with Generally Accepted Accounting Principles in Gibraltar ('GAAP').

1.4. FHGL shareholders with qualifying holdings at 31 December 2018:

Keith Wardell Peter Done Lea Ann Done-Jackson Nicola Done-Orrell Jacqueline Siddons

AEICL is 100% owned by Focus Holdings (Gibraltar) Limited.

1.5. The FHGL structure is shown below:



1.6. The Company writes business across several licence classes in multiple territories and in several different currencies. The table below shows the business licence by class for the year to December 2018

Class	Type of insurance business	Jurisdiction
1	Accident	France, Spain, UK
2	Sickness	France, Spain, UK
8	Fire and natural forces	UK
9	Damage to property	France, Poland, UK
13	General liability	France, Ireland, UK
15	Suretyship	France, Ireland, Spain, UK
16	Miscellaneous financial loss	Austria, Belgium, Czech Republic, France, Germany, Hungary, Ireland, Luxembourg, Poland, Slovakia, Spain, UK, Australia
17	Legal Expenses	France, Ireland, Poland, UK
18	Assistance	Poland, UK

1.7. The material undertaking in the Group is AEICL as FHGL is solely a holding company. The results and net assets of each of the material undertakings are as follows:

Undertaking	Profit/(Loss) after tax (£'000)	Total Assets (£'000)	Net Assets (£'000)
AEICL	5,768	94,429	14,517

- 1.7.1. FHGL is a non-trading insurance holding Company.
- 1.7.2. AEICL's source of profit is from underwriting activities and investment income which is explained in further detail in this report.

2. Underwriting Performance

2.1. The premium written in the year ended 31 December 2018 is shown overleaf by class of business and jurisdiction.

	Damage to Property	General Liability	Suretyship	Miscellaneous Financial Loss	Legal Expenses	Assistance	Total
Territory	£′000	£′000	£′000	£′000	£′000	£′000	£′000
Australia				243			243
Austria				880			880
Belgium				14			14
Czech							
Republic				1,150			1,150
France	4,663	5,402		6,250			16,315
Germany				2,126			2,126
Hungary				29			29
Ireland				90			90
Poland				785			785
Slovakia				244			244
Spain			743	38			781
United							
Kingdom	1,075	485	1,801	9,861	588	26	13,836
Total	5,738	5,887	2,544	21,709	588	26	36,493

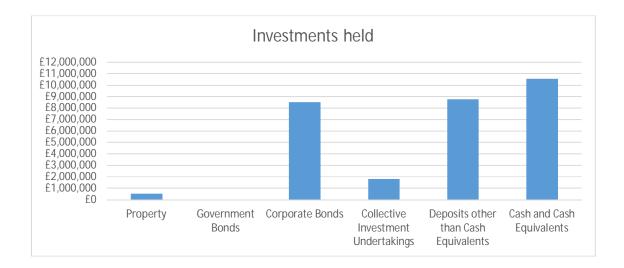
- 2.2. The majority of premiums written are single premium policies bar commercial ATE policies which are single premiums, but each premium has 4 stages commencing with stage 1 from inception to stage 4 when a case is heard at court. Premiums are therefore uplifted as each stage is reached. Settlement within the relevant stage requires payment on a successful outcome of the applicable premium. There are also some policies that are paid by instalment.
- 2.3. Performance has improved with a technical profit reported in the financial statements for the year ended 31 December 2018 of £5,843k (compared to loss of £2,914k in 2017). This is as a result of a process of elimination of loss making business, improvement in underwriting results for continuing business and reinsurance of certain lines of business.

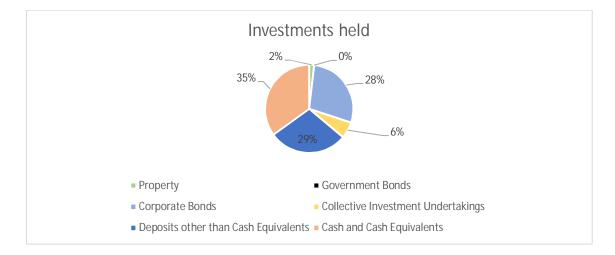
3. Investment Performance

- 3.1 FHGL's investments comprise the equity holdings in AEICL. AEICL employs an external investment manager, J Safra Sarasin (formerly Lombard Odier Darier Hentsch), to invest surplus Euro balances into highly diversified and highly rated fixed interest investment portfolio. The Investment Committee ('IC') also monitors the assets and liabilities by major currency. In order to minimise currency exposure assets and liabilities are held and matched in the same currency.
- 3.2 The investments held by the Company using SII valuation methods are as follows:

The Company's investment portfolio is valued at approximately £19.65 million. This investment portfolio comprises £8.74 million of short-term deposits, £1.83 million of investments in collective investment undertakings, £8.53 million in bonds and £0.55 million in

property. Additionally, the Company holds £10.55 million of cash. This composition is graphically depicted in the charts overleaf.





4. Performance of Other Activities

4.1. During the year the Company entered into several quota reinsurance treaties across several lines of business. Under the terms of the agreements the company is entitled to receive various commissions and fees including placement fees, reinsurance commission and profit commission.

5. Any Other Information

5.1. There are no other material matters in respect to the business or performance of the Group or the Company.

B. System of Governance

1. General Information on System of Governance

FHGL

FHGL retains ultimate responsibility for the governance of itself. FHGL takes a risk-based approach to the system of governance it expects to be implemented, depending on the complexity, nature, size of the business, whether it is subject to regulation, and the level of risk it presents to Group. The level of reporting required is also proportionate to these factors.

Governance requirements are largely set by regulatory and legal requirements, however FHGL also considers any additional measures it considers necessary to manage the risk of the subsidiary and will implement these on a case by case basis, for example establishing additional governance meetings or requesting additional reporting to further safeguard AEICL's interests.

There is an FHGL director on the AEICL Board. FHGL has no Committees.

FHGL has no employees. Directors' services are included in the fee paid by AEICL.

There have been no dividends paid to the shareholders during the reporting period.

The FHGL Board of Directors is comprised of two executive directors and four non-executive directors

AEICL

Board and Committee Structure

AEICL carries out its functions via the Board of Directors, various Committees and carefully selected, experienced, outsourced service providers.

The Directors of AEICL are:

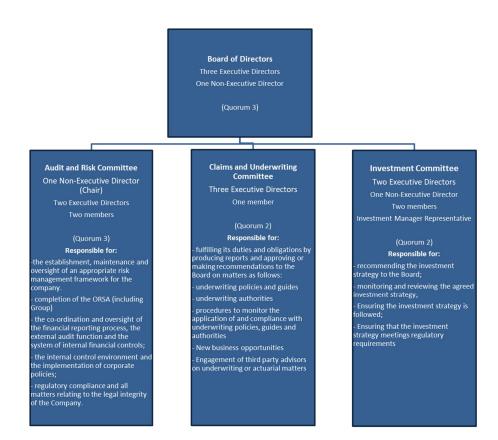
- Keith Wardell Chief Executive Officer
- David Kearns Executive Director (until 9 July 2018)
- Shawn Cawdery Executive Director (until 14 September 2018)
- Ruth Mathews Executive Director
- Michael Christophers Chairman & Independent Non-Executive Director
- Andrew Shaw Executive Director (from 1 August 2018)

Sarah Wallis was appointed as an Executive Director on 2 April 2019.

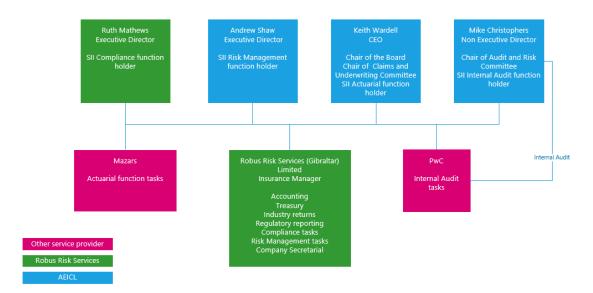
The Company's Board and Committee structure is set out below.

Terms of reference describe the purpose, responsibilities, membership and authority delegated from the Board to each Committee. Relevant attendees are invited to Committees as determined by the Committee.

Board and committee structure at 31 December 2018



Roles and Responsibilities at 31 December 2018



As at the time of writing the Board has agreed and approved changes to the Committee structure. The Audit Committee will be maintained as a separate Committee, but the other Committees will be incorporated within the Board.

On 2 April 2019 Keith Wardell stepped down as Chairman of the Board of AEICL and Mike Christophers, the independent non-executive Director, was appointed instead.

Material Intra-Group Transactions

During the year the holding Company invested additional capital in the operational insurance company, AEICL, amounting to £5 million. Apart from the capital injection, there have been no other material Intra-Group transactions.

Fit and Proper Requirements

Requirements for skills, knowledge and expertise

It is the responsibility of the Group Boards to ensure that the individuals managing the business or fulfilling key functions have the appropriate knowledge and skills to do so. To achieve this, an assessment takes place prior to appointment to a role and is reviewed annually by the Board. Additionally, the Board will review fitness and propriety on an ad hoc basis when becoming aware of a potential issue.

This assessment will in particular focus on the following areas:

- Understanding of insurance and financial markets;
- Knowledge of business model and strategy;
- Understanding system of governance;
- Financial analysis skills including management information;
- Actuarial analysis;
- Regulatory framework and requirements.

Policies and processes with regard to Fit and Proper requirements

An assessment takes place prior to appointment to a role and is reviewed annually by the Group Boards. Additionally, the Boards will review fitness and propriety on an ad hoc basis when becoming aware of a potential issue. Individuals are required to ensure their skills and knowledge are kept up-to-date.

All individuals carrying out key or significant functions for AEICL are required to demonstrate that they meet the Company's proper requirements with regard to their reputation and character. In order to assess whether this requirement is met the following factors will be considered:

- the individual's character;
- the individual's personal behaviour;
- the individual's business conduct;
- any criminal aspects;
- any financial aspects; and
- any regulatory aspects.

The compliance function is responsible for ensuring that appropriate notification documents are prepared for all individuals carrying out notifiable functions and submitted for regulatory approval.

2 Risk Management System including ORSA

Risk Management System Overview

Risks identified are categorised, analysed, evaluated, and then treatment of the risk is determined (control, avoid or accept). These stages are recorded on the risk register which is then also utilised to monitor and review risks by the Audit and Risk Committee ('ARC'). The business classifies its risks into the following categories:

- Underwriting Risk
- Reserving Risk
- Lapse Risk
- Regulatory/Legal Risk
- Investment Risk
- Liquidity Risk
- Credit Risk
- Concentration Risk
- Operational Risk
- Reputational Risk
- Strategic Risk
- Capital Risk

The Company identified the following as its key risks in the most recent ORSA.

- 1. Underwriting Risk
- 2. Investment Risk
- 3. Reserving Risk
- 4. Reputation Risk
- 5. Regulatory Risk

Risk Management Strategies, Objectives, Processes and Reporting

Governance arrangements position the AEICL Board at the apex of the risk management process, suitably supported by the ARC and risk management key function holder. The Board, the ARC, the key function holder, and executive management have the following accountabilities in regard to risk management:

- The Board approves and confirms that defined risks are complete and reflect the full range of business risks to which AEICL is exposed by reviewing the entire risk register on a six-monthly basis and the top ten risks at each quarterly board meeting;
- The overall risk appetite is set by the Board and informed by its strategic objectives. The Board regularly looks at possible scenarios and examines their positive/adverse effects to ensure the continued suitability of the risk appetite; and
- The ARC considers risk reports, including the results of stress tests and other management information, in order to support the Board in its decision making on risk related issues. The Committee also makes recommendations to the Board regarding additions /modifications to the register as appropriate. In addition, the Committee uses the risk register to produce a summary of the principal risks facing the business which is reviewed and approved by the Board on a quarterly basis.

The Board is responsible for the day-to-day operations of AEICL's risk management processes and the production of management information that allows for timely and relevant decision making on risk related matters.

The Company sets risk appetite and tolerance limits for each category of risk and monitors performance on a quarterly basis.

Identification, Measurement, Monitoring, Management and Reporting of Risks

The Board retains responsibility for the identification and monitoring of the material risks inherent in the business. However, the compliance function will report to the ARC which in turn reports to the Board on a regular basis, with regard to the most material risks as identified in the risk register.

The internal audit function will report to the Board as set out in its role and responsibilities. In addition, as set out above, individuals have a duty to inform the Board of any weaknesses or failures.

The ARC meets regularly to discuss and review emerging risk and report on any risk events in the period. The Committee uses a risk register to document the risks faced by the company. All risks identified are recorded and assessed as to their impact that the likelihood of their occurrence, both on an inherent basis (before controls and mitigations) and on a residual basis (after taking account of appropriate controls and mitigations).

Implementation of Risk Management Function

The risk management key function holder is responsible for the risk management function, reporting into the ARC. Risk management tasks are outsourced to the Company's insurance manager. The key function holder is responsible for the outsourced relationship and for reviewing and challenging performance. The function holder is an Executive Director who ensures that risk management is fully integrated into AEICL's business and decision-making process.

The AEICL risk management process is described above. Day-to-day responsibility for risk management rests with the Board. The ARC has oversight of the Company's risk process and is responsible for advising the Board on risk issues including the Company's risk appetite and strategy. The Board retains ultimate responsibility for risk management. Regular reporting to the Board and board discussions on risk policies and issues ensures that the Board:

- understands and approves the full range of risks to the business;
- can consider the most significant risks facing the business on an on-going basis;
- understands risk developments, the key issues arising, and any regulatory changes which may affect these risks;
- understands the possible effects on shareholder value of deviations to expected performance;
- knows how the business will manage a crisis; and
- knows whether the risk management process is working.

The outputs from the Company's risk process have formed a key input into the production of the ORSA including the Company's documented strategy, risk appetite and the risk register. In addition, the Company's outsourcing policy and management and compliance information received from its intermediaries were also key inputs.

The Company undertakes a business planning process before the start of each financial year, producing a detailed budget for the coming year and a three-year forecast. These, along with the business assumptions from the plan, market trends, expenses budgets, economic considerations and legislative and regulatory developments, all feed into the ORSA.

In the event of a material change in the business' risk profile during the year the ARC will consider whether an ORSA is required to be conducted.

<u>Relationship between Solvency Needs, Risk Profile, Capital Management and Risk Management</u> The ORSA enables the Board to assess the Company's capital needs over the planning horizon. The ORSA is carried out taking due account of AEICL's specific risk profile. This includes risks explicitly captured in the Solvency II 'standard formula' as well as risks which are not adequately represented, or excluded from, the standard formula.

The capital management policy has been established to ensure that the Company has in place the appropriate levels and quality of both economic (ORSA) and regulatory (SCR) capital. The policy aims to ensure that appropriate plans are in place to enable the Company to meet its capital requirements both in the immediate and the medium-term future and that all items of own funds comply with the relevant rules, regulations and legislation.

The risk management function takes due account of the available capital, the risk profile, future business plans and the outcome of the ORSA in an iterative cycle.

3 Internal Control System

FHGL

FHGL Board is responsible for the Group Internal Control System. Internal controls are implemented within each subsidiary at a level proportionate to the complexity, nature, size of the business, whether it is subject to regulation, and the level of risk it presents to Group.

As a minimum, all companies will have sound reporting and accounting procedures to enable the respective Boards to adequately monitor their business. The companies are subject to statutory audit which independently reviews their internal control systems.

AEICL

The Company's internal controls are the first line of defence in the 'three lines of defence' model the Company has implemented.

The Company has implemented policies which describe the Board's approach to key areas of the business, and procedures, where appropriate, which describe how the Board fulfils its policies. The Board is ultimately responsible for overseeing and maintaining the adequacy and effectiveness of the internal control system, however day-to-day oversight is provided by senior managers. Assurance is provided by the compliance key function holder. In practice, the ARC, other Directors and key role holders also necessarily participate in the management of the system.

All Company policies are reviewed at least annually to make certain that they are still fit for purpose. The relevant area of the business is responsible for ensuring that their procedures are up-to-date and reflect how the business operates.

There is a risk-based Compliance Monitoring Programme ('CMP') in place to check that AEICL fulfils all its legislative and regulatory requirements. This is completed on a quarterly basis and forms part of the compliance report to the ARC.

Compliance Function

The compliance key function holder is responsible for the completion of compliance tasks although the tasks may be outsourced to the Company's insurance manager. The key function holder is also the Compliance Officer and has direct access to both the Board and the ARC.

The compliance function is responsible for identifying and evaluating compliance risk, overseeing the implementation of controls for the risks identified, and monitoring their efficacy through the CMP. The key function holder reports to the ARC at each meeting and will provide advice to the business when requested.

The compliance function also liaises with regulatory bodies and authorities and provides updates on changes in legislation and regulatory requirements.

The Board supports the compliance function and makes available such resource as is necessary and provides access to all relevant documentation and information from the business for the compliance function to fulfil its aims.

4 Internal Audit Function

Internal audit exists to provide the Company with independent assessments of the quality of internal controls and administrative processes and provide recommendations and suggestions for continuous improvement. It provides advisory services to management, will conduct investigations on an ad hoc basis as requested by management, and has responsibility for assisting in the development and operation of the risk management framework. It will also audit providers of material services to ensure that the agreements governing these relationships are being adhered to.

The Board appointed internal audit key function holder has responsibility for the internal audit function and reports into the ARC. Internal audit tasks are outsourced to a third-party provider selected by the ARC. PwC have been engaged as internal auditors for AEICL. The results of these audits are reviewed by the ARC. The key function holder also has responsibility for co-ordinating this outsourcing and challenging the results.

The third-party provider prepares an internal audit plan for the following year which is based on a three-year plan and is developed using a risk-based approach to prioritise high risk areas and the extent and frequency of audits. The plan is approved by the ARC and provided to the Board for information. The plan is subject to change throughout the year depending on the business and changing risk environment.

Audit reports are produced after each internal audit and provided to the ARC for review with management responses. Any actions coming out of the audits are monitored to completion by the ARC.

Internal audits will be conducted by appropriately skilled, experienced and independent persons to carry out the audit to the ARC's standards.

To carry out its work effectively and to retain integrity of the function, internal audit acts independently of line management. The internal audit function holder is responsible to the ARC for the planning, management and performance of internal audit. The ARC consists of two executive directors and the NED who is the Chair.

The ARC provides a quarterly report to the Board.

Internal audit reports may be requested by appointed external auditors. These requests are considered by the ARC for approval.

As at the time of writing the Board has agreed and approved changes to the Committee structure. The Audit Committee will be maintained as a separate Committee, but the other Committees will be incorporated within the Board.

5 Actuarial Function

The Board has appointed the CEO as the actuarial key function holder. Tasks of the function are outsourced to Mazars LLP who report directly to the Board.

The actuarial function is responsible for:

- a) coordination of the calculation of technical provisions;
- b) ensuring the appropriateness of the methodologies and underlying models used as well as the assumptions made in the calculation of technical provisions;
- c) assessing the sufficiency and quality of the data used in the calculation of technical provisions;
- d) comparing best estimates against experience;
- e) informing the Board of the reliability and adequacy of the calculation of technical provisions;
- f) expressing an opinion on the overall underwriting policy;
- g) expressing an opinion on the adequacy of reinsurance arrangements;
- h) contributing to the effective implementation of the risk-management system.

Each of these activities is undertaken on at least an annual basis and the outcome reported to the Board in an internal actuarial report.

A half year actuarial review covering the majority of business has been instigated during 2019.

6 Outsourcing

Outsourcing is the use of a third party (either an affiliated entity within the same group or an external entity) to perform activities on a continuing basis that would normally be undertaken by the Company. The third party to whom an activity is outsourced is a 'service provider'.

Each Board shall ensure that an outsourcing arrangement shall not diminish the Company's ability to fulfil its obligations to customers or its regulator, nor impede effective supervision by its regulator (should it be regulated).

Fundamental responsibilities such as the setting of strategies and policies, the oversight of the operation of the Company's processes, and the final responsibility for customers shall not be outsourced.

The respective Boards consider outsourcing where they believe that there is an advantage to the Company and customer by using a service provider e.g. access to specialist resource, provision of services in the same jurisdiction as the customer, cost benefits.

FHGL

FHGL is a holding company and has little operational activity. The company's management is outsourced to RRS, primarily consisting of the provision of the accounting function and Company Secretarial services.

AEICL

AEICL is reliant on a number of material service providers; due to the risk this presents, AEICL has an outsourcing policy which describes how it takes the decision to outsource, how a service provider is selected, and how the relationship is defined, managed and monitored. The Company takes a risk-based approach to all of these activities.

The key outsourced service providers used by AEICL are: -

Service Provider	Service Provided	Jurisdiction Located
Acasta Europe Limited (AEL)	Data analysis and support Underwriting support Claims control and oversight Operational auditing Debtor control Sales and marketing and monitoring of performance	United Kingdom
Robus Risk Services (Gibraltar) Limited	Insurance Management (compliance tasks, risk management tasks, accounting, banking & investments, regulatory reporting, company secretarial)	Gibraltar
CTC Limited	Provides, hosts and develops the policy administration system	United Kingdom
Pecometer	Hosts and develops the PELT and CRM system	United Kingdom
Mazars LLP	Internal actuarial function tasks	Gibraltar
PwC Gibraltar Limited	Internal audit	Gibraltar
J Safra Sarasin	Investment management	Gibraltar
Various	Claims handling and policy administration outsourced under Terms of Business Agreements to local agents.	Austria, Belgium, Czech Republic, France, Germany, Hungary, Ireland, Luxembourg, Poland, Slovakia, Spain, UK
Fiscal representatives	Local tax collection/reporting within a jurisdiction.	Austria, Belgium, Czech Republic, France, Germany, Hungary, Ireland, Luxembourg, Poland, Slovakia, Spain, UK

Material Service Providers in the Reporting Period:

7 Adequacy of the System of Governance

The Group aims to continuously improve its compliance and governance systems by ensuring that they are reviewed, evaluated and recommendations made to the Board(s) regarding enhancing and developing the systems, including the outcomes from compliance monitoring programmes, root cause analysis from complaints, breaches and risk events, and incremental development as the systems mature. It also considers relevant industry advice and guidelines, for example the UK Financial Reporting Council's Corporate Governance Code, implementing these as appropriate for the size and complexity of the Group companies.

Internal audits and external audits provide independent evaluation of the group's and individual company's system of governance. Recommendations from these audits are considered by the relevant Boards and implemented proportionate to the risks within each business.

C. Risk Profile

1. Underwriting Risk

AEICL is the only company in the FHGL Group which is exposed to underwriting risk, the Group's underwriting risk is therefore the same as AEICL's.

Underwriting risk is a key risk to AEICL. In 2018 the Company wrote a mix of business across a number of European jurisdictions. The core lines are Motor Warranty, After the Event Legal Expenses (ATE) and Commercial ATE, Brown & White Goods Warranty, Furniture Warranty, GAP, Surety and Latent Defects.

The Company placed quota share reinsurance to mitigate its underwriting risk and reduce its solvency requirement. This consisted of 100% quota share reinsurance from 1 January 2017 to 31 December 2017 and from 1 January 2018 to 31 December 2018, across the whole book except the Surety, Staff Absence, French construction and Rental Guarantee classes, as well as 100% quota share reinsurance on all years of the French construction business back to inception. The reinsurer is Ocean Re, which is A- rated (AM Best).

The Surety business written in the UK and Ireland is subject to a 90% quota share reinsurance from A Rated Builders Re. The Surety business written in Spain is subject to an 80% quota share reinsurance led by A rated Munich Re / Swiss Re.

The very small travel insurance account is subject to a 100% quota share reinsurance agreement with a BBB rated reinsurer.

Underwriting risk is monitored by the Claims and Underwriting Committee ('CUC') which reports to the Board at least quarterly, and by the ARC and risk management key function holder, via the risk management processes. It is assessed and monitored using key indicators such as written premium, claims reserves, loss ratio and large loss claims details.

The Company sells its insurance through intermediaries who have been granted limited authority via the use of a permissions matrix by the Board, under strict guidelines set by the CUC. Intermediaries are monitored by the CUC based on management information and are also subject to audits conducted by AEL on behalf of AEICL, to ensure adherence to contractual requirements including delegated underwriting authority parameters. These audits are conducted on a risk assessed basis. The results are reported to the CUC which may make underwriting decisions based on the results, and the ARC, and are escalated to the Board if necessary.

As at the time of writing the Board has agreed and approved changes to the Committee structure. The Audit Committee will be maintained as a separate Committee, but the other Committees will be incorporated within the Board.

There has been no change to the methodology for identifying, assessing, managing and reporting on underwriting risk over the reporting period.

Setting delegated authority limits appropriate to the risk presented, and careful selection and close monitoring of intermediaries and books of business, are AEICL's primary methods of mitigating underwriting risk. The use of quota share and excess of loss reinsurance is also considered on a book by book basis in accordance with risk appetite.

2. Market Risk

FHGL

FHGL has no exposure to market risks as it holds funds in cash only.

AEICL

The IC is responsible for reviewing and monitoring market risk and maximising investment returns within the Company's risk appetites and tolerances. The Company engages an investment manager, J Safra Sarasin, to provide specialist knowledge, detailed investment analysis and make recommendations to the IC. J Safra Sarasin operate under an investment policy and within agreed guidelines.

AEICL pursues a conservative investment strategy, focussed on the preservation of capital. As a result, the Company has no investments in equities, only limited investment in property, and aims to hedge any currency risk within agreed parameters.

As at the time of writing the Board has agreed and approved changes to the Committee structure. The Audit Committee will be maintained as a separate Committee, but the other Committees will be incorporated within the Board.

Currency

The Company collects premiums mainly in Sterling and Euros with some payments in Polish Zloty and Czech Koruna. Investments are held in GBP and EUR. The Company holds a Euro cash account for Euro premium funds and claims payments to minimise the number of currency exchanges necessary, however it is exposed to currency risk as its reporting currency is GBP and the exchange rate affects the value of transactions and balances.

RRS monitors the EUR:GBP exchange rate on a quarterly basis or more regularly where there are significant movements in the currency pair, assesses the currency risk on behalf of AEICL, and will make recommendations via consultation with the IC regarding when to make foreign exchange transactions to mitigate the risk. The IC evaluates the efficacy of the mitigating measures in place and will evaluate other mitigating options if necessary.

The currency risk has fluctuated considerably over the reporting period due to the economic conditions in the EU and the UK.

Property

The Company has one property in Gibraltar whose value is not material to the risk profile. It therefore has minimal exposure to property risk.

The material risks presented by the property portfolio have not significantly changed over the reporting period.

Interest rate

Interest rate risk arises as a result of the impact of interest yield curves on future payments to be made in respect of claims and receipts from the Company's investments. The interest yield curves in the UK have decreased in the reporting period which reflects the decreases in base rates applied by the Bank of England. Continuing economic uncertainty in the UK and Europe around Brexit negotiations continue to keep rate expectations low in the UK. The Company's exposure to interest rates arises primarily from bond portfolios (as bond values are susceptible to changes in interest rates) and the settlement of future claims (as the discount rates applied to claims settlement projections are impacted by interest yield curves).

Interest rate risk is assessed and monitored by the IC. The Company considers the prudent person principle (see 4) in considering the investment assets and how they match to the expected payment profile of the Company's technical liabilities. Maximum duration limits (seven years) are also imposed on conventional fixed income assets in order to ensure that interest rate exposure on the bond portfolio is appropriate, while the property portfolio assists in hedging against longer term changes in the interest rate yield curve. The IC reviews the effectiveness of the mitigating measures, considers how they could be improved, and makes recommendations as appropriate.

Concentration

The IC reviews the investment portfolio and assesses the concentration risk that the Company is exposed to, to ensure that it is within the risk appetite. The concentration exposure arises in respect of positions taken in the Company's bond portfolio, property exposure and counterparties in respect of its cash holdings and reinsurance recoveries. Concentration exposure is assessed in respect to exposure to any single name. In respect to properties, concentration exposure is considered where the individual properties are part of the same building. Concentration exposure is calculated based on the proportion of the single name exposure (or grouped property exposure) relative to the investment assets as a whole.

Concentration risk has not materially changed over the reporting period as the investment profile has remained consistent.

Concentration risk in the bond portfolio is mitigated by limiting exposure to any one single name, the limit depending on the security of the issuer. Concentration risk on property acquisitions is easier to control since the concentration exposure is considered as part of the due diligence on acquisition.

The Company is exposed to concentration risk in respect of loans with other Group companies and to other related parties. Management monitors such exposures carefully and, where appropriate, obtain security via registered charges over assets.

Ongoing monitoring of concentration risk is undertaken by IC and by the risk management framework, including assessing the efficacy of controls and whether they require improvement or additional mitigating measures are required, to ensure the risk remains within risk appetite.

Concentration of counterparties in respect of cash and reinsurance exposures is considered with credit risk in Section 3.

Spread

Spread risk is the sensitivity of the values of investments, primarily bonds and secured loans in respect of the Company, to changes in the level or in the volatility of credit spreads. As credit spreads will typically be narrower for well rated securities than for poorly rated securities (and for short duration rather than long duration securities), the Company considers credit quality limits to the conventional fixed income assets in their investment guidelines to the investment manager.

The investment policy and risk appetites are reviewed regularly to ensure that the mitigating guidelines in place are still appropriate for the Company and the risk environment in which it operates.

Ongoing monitoring of spread risk is undertaken by IC and by the risk management framework, including assessing the efficacy of controls and whether they require improvement or additional mitigating measures are required, to ensure the risk remains within risk appetite.

3. Credit Risk

FHGL

Credit risk is the risk that a counterparty will be unable to pay amounts in full when due. FHGL is exposed to very low levels of credit risk through amounts held with banks.

AEICL

Key areas where the Company is exposed to credit risk are:

- Reinsurers' share of insurance liabilities;
- amounts due from reinsurers in respect of claims already paid;
- amounts held with banks and other financial institutions;
- amounts due from insurance intermediaries.

Reinsurance and Financial Institutions

All reinsurance and financial counterparties used have a credit rating of at least 'A-' bar the travel reinsurer which is BBB rated. The Company partners with a limited number of counterparties, reducing exposure and mitigating contagion risk. On purchasing reinsurance, it also considers other ways of mitigating risk such as collateral or funds withheld.

Reinsurer credit ratings on the current and historic programmes are monitored on an ongoing basis and reported to the ARC. Any material deterioration is escalated to the Board.

The Board recognises the concentration risk exposure to Ocean International Reinsurance Company Limited ('Ocean Re'), which has underwritten the whole book and French construction quota share reinsurance entered into in 2018. However, Ocean Re is rated A- and the Board considers the exposure to be acceptable. Its rating is monitored as described above. A funds withheld account is in place on the whole account treaties.

Amounts due from insurance intermediaries

Credit risk is presented by the use of insurance intermediaries as premiums have to be collected from the policyholder and paid to AEICL. Credit risk therefore occurs when the policy has incepted but the policyholder has not yet paid (so the intermediary cannot pay the insurer for time on risk), and when the policyholder has paid, and funds are due from the intermediary.

Intermediary credit risk is mitigated by all intermediary relationships being governed by contractual agreements which specify payment terms. The Executive Directors review amounts owed closely, and use these to monitor and manage intermediaries' performance, escalating to the Board where necessary. Relationships with intermediaries are subject to coverholder audit and can be terminated if contractual payment terms are not met.

Credit risk is also identified, assessed and monitored by the Board through the risk management framework (see above for further details), which necessitates regular review and evaluation of the mitigation measures in place to ensure the risk remains within risk appetite.

4. Prudent Person Principle

The Group and Company are required to invest the assets used to cover the minimum capital requirement and the solvency capital requirement in accordance with the 'prudent person principle'. The prudent person principle defines that the assets must be invested in a manner that a 'prudent person' would - that is that the decisions are generally accepted as being sound by the average person.

The Group and Company forecasts the cash needed over a three-year horizon based on the three-year business plan taking in to account the liquidity of assets. The bond portfolio is invested in highly liquid securities which, along with the cash and cash equivalents held, are designed to approximate the nature and duration of the insurance liabilities.

The assets of the Company are distributed as disclosed in Section A 3 and transitions based on underlying exposure are detailed in Section D 1. There are no material other financial instruments held by other companies in the Group.

5. Liquidity Risk

Liquidity risk is the risk that cash may not be available to pay the obligations when they are due.

FHGL

FHGL has liquid assets only so is not exposed to any liquidity risk.

<u>AEICL</u>

The IC is responsible for monitoring and managing liquidity risk, ensuring that AEICL has liquidity available to meet both immediate and foreseeable cash flow requirements. The Company's insurance manager is responsible for day-to-day operational liquidity management. The business is cash flow positive which means that premium income will normally more than offset claims outflows. The investment portfolios do not therefore tend to be called upon to meet claims.

The expected technical profit included in future premiums at the current expected loss ratios is £4,452k (2017: £3,806k).

6 Operational Risk

FHGL

FHGL is exposed to a low level of operational risk, being a holding company, which outsources its operational functions to a company manager, RRS. This risk is mitigated by RRS having a comprehensive Business Continuity Plan in place. It is also exposed to a low level of crime risk, which is mitigated through the operational procedures RRS has in place around the finance function (e.g. two authorisers on payments) which are reviewed as part of FHGL's external audit.

There have been no material changes to operational risk in the reporting period.

AEICL

AEICL's key operational risks are:

External and internal fraud: AEICL carries out few operational processes itself, being reliant on outsourced service providers for these. This risk is controlled by having robust due diligence and monitoring procedures in place which encompass both employees/officers of the Company and external service providers. Internally a four-eyes policy is implemented to ensure that all transactions are verified and approved before sending. The Company also has a bribery policy.

Nearly all material service providers are regulated companies in their respective jurisdictions. Internal controls are evaluated and improved via the internal audit process.

- Regulatory breach: This risk is controlled by ensuring that the Board meets fit and proper requirements, having a robust corporate governance system in place, and nurturing a compliance culture within the Company. Specifically, the compliance monitoring programme checks adherence to the main regulatory requirements on a quarterly basis and reports to the ARC.
- Inadequate procedures: The Company reviews and updates procedures on at least an annual basis to ensure that they are kept up-to-date and fit for purpose. The business is responsible for adherence to procedures which the compliance function monitors. Internal and external audit review the effectiveness of procedures and make recommendations in a process of continuous improvement.
- Failure of or poor performance by a material service provider: The Company is reliant on its service providers and therefore is heavily exposed to this risk. A failure could incur significant cost and result in an inability to meet policyholder and regulatory requirements. It is mitigated by selecting service providers very carefully, including having robust due diligence processes, and by continuous monitoring. This will include reviewing the financial status of the service provider to identify any emerging risks. Service providers' performance is regularly monitored, and any issues raised and resolved. Acasta Europe Ltd (AEL) is the largest service provider which manages policy processing, sales, marketing, administration and claims handling on behalf of AEICL. AEL is directly authorised by the FCA and there are 2 common directors between Acasta and AEL which means that interests are completely aligned.
- Failure to record new business and claims correctly and on time: Management information is key for the business to be able to control its liabilities and make appropriate decisions. Intermediaries submit business and claims information via regular electronic bordereaux which are reviewed for accuracy. This information could be submitted manually if required. This data is then loaded into a database from which the triangulations are created. RRS provides regular financial management information based on the triangulations. This data is reviewed by the Executive Directors on an ongoing basis, and the CUC and Board on a quarterly basis.
- Failure to attract additional or new distribution channels: This risk could result in an inability to meet the business plan sales volumes and is mitigated by being able to increase marketing if required.

Operational risk within AEICL is identified, assessed and monitored through the risk management processes which are overseen by the ARC.

There have been no material changes to the operational risks the Company is exposed to over the reporting period.

7 Other Material Risks

'Brexit'

At the time of writing the draft transitional arrangements for the UK's exit from the EU have been published. The UK and Gibraltar governments have confirmed that trade terms between the two jurisdictions will continue until 2020 and in the meantime a new framework to enable trade to continue after this date will be developed and implemented. Spain has the right of veto over whether the wider EU transitional arrangements for the UK will also apply to Gibraltar. Talks between Spain and the UK continue.

The Company recognises the importance of being proactive to ensure that service to policyholders is maintained and EU facing business can continue. The Company has an agreement with an EU 27 insurer that is willing to provide the required insurances to our existing agents going forward. Acasta may provide quota share reinsurance where appropriate.

D. Valuation for Solvency Purposes

1. Assets

1.1 As at 31 December 2018 the Group held the following assets:

Asset Class	GAAP Accounts Value	Look Through	Reclassific ation for Solvency purposes	Solvency Valuation Adj.	Solvency Value	Explanation of differences
	(£'000)	(000'£)	(£'000)	(£'000)	(£'000)	
Tangible fixed assets	33			(33)		1.2.1
Investments in properties	545				545	1.2.2
Investment in group undertakings						-
Reinsurer's share of unearned premiums	34,807		(15,557)	(19,250)		1.2.6
Reinsurer's share of claims outstanding	5,746		(2,742)	10,399	13,403	1.2.6
Debtors arising out of insurance operations	17,934		(17,934)			1.2.10
Debtors arising out of reinsurance operations	5,465		(5,465)			1.2.10
Related party receivables						1.2.5
Deferred acquisition costs	160			(160)		
Other debtors	108		(62)	(8)	38	1.2.10
Cash and cash equivalents	856		9,696		10,552	1.2.7
Deposits other than cash equivalents	16,245		(7,502)		8,743	1.2.7
Collective investment undertakings	1,830				1,830	1.2.4
Derivatives	2,212		5,907		8,119	
Financial investments - corporate bonds	8,447		80		8,527	1.2.3
Financial investments - government bonds						1.2.3
Deferred taxation						-
TOTAL	94,388		(33,579)	(9,052)	51,757	

As at 31 December 2018 the Company held the following assets:

Asset Class	GAAP Accounts Value	Look Through	Reclassifi cation for Solvency purposes	Solvency Valuation Adj.	Solvency Value	Explanation of differences
	(£'000)	(£'000)	(£'000)	(£'000)	(£'000)	
Tangible fixed assets	33			(33)		1.2.1
Investments in properties	545				545	1.2.2
Investment in group undertakings						-
Reinsurer's share of unearned premiums	34,807		(15,557)	(19,250)		1.2.6
Reinsurer's share of claims outstanding	5,746		(2,743)	10,399	13,402	1.2.6
Debtors arising out of insurance operations	17,934		(17,934)			1.2.10
Debtors arising out of reinsurance operations	5,465		(5,465)			1.2.10
Related party receivables						1.2.5
Deferred acquisition costs	160			(160)		1.2.9
Other debtors	149		(61)	(8)	80	1.2.10
Cash and cash equivalents	856		9,696		10,552	1.2.7
Deposits other than cash equivalents	16,245		(7,502)		8,743	1.2.7
Collective investment undertakings	1,830				1,830	1.2.4
Derivatives	2,212		5,907		8,119	1.2.12
Financial investments - corporate bonds	8,447		80		8,527	1.2.3
Financial investments - government bonds						1.2.3
Deferred taxation						1.2.11
TOTAL	94,429		(33,579)	(9,052)	51,798	

As at 31 December 2017 the Company held the following assets:

Asset Class	GAAP Account s Value	Look Through	Reclassifi cation for Solvency purposes	Solvency Valuation Adj.	Solvency Value	Explanation of differences
	(£'000)	(£'000)	(£'000)	(£'000)	(£'000)	
Tangible fixed assets	46	-	(46)	-	-	1.2.1
Investments in properties	500	-	-	-	500	1.2.2
Reinsurer's share of unearned premiums	676	-	-	(676)	-	1.2.6
Reinsurer's share of claims outstanding	278	-	(87)	347	538	1.2.6
Debtors arising out of insurance operations	16,361	-	(16,361)	-	-	1.2.10
Debtors arising out of reinsurance operations	1,327	-	(1,327)	-	-	1.2.10
Related party receivables	36	(36)	-	-	-	1.2.5
Other debtors	1,180	(91)	(714)	-	375	1.2.10
Cash and cash equivalents	3,172	808	714	-	4,694	1.2.7
Deposits other than cash equivalents	-	12,841	-	-	12,841	1.2.7
Collective investment undertakings	-	1,121	-	-	1,121	1.2.4
Financial investments - corporate bonds	23,489	(14,757)	-	-	8,732	1.2.3
Financial investments - government bonds	-	91	-	-	91	1.2.3
TOTAL	47,065	(23)	(17,821)	(329)	28,892	

Reclassifications for solvency purposes are reclassifications to the technical provisions, whereas solvency valuation adjustments are valuation differences applied on a line-by-line basis.

- 1.2. The valuation principles applied to these assets are consistent with those used in the GAAP accounts with the following exceptions:
 - 1.2.1 Tangible and intangible assets these are not recognised on the Solvency II balance sheet as they do not meet the valuation principles in Article 12 of the Commission Delegated Regulation (EU) 2015/35.
 - 1.2.2 Property property transactions which display debt-like features and are secured on underlying properties have been looked-through and considered with bonds and secured loans on the Solvency II balance sheet.

- 1.2.3 Bonds and secured loans financial instruments displaying debt-like features have been looked through on the Solvency II balance sheet and recorded as bonds and secured loans. Further, the valuation has been adjusted to include accrued interest, which is included within accrued income in the GAAP balance sheet.
- 1.2.4 Collective investment schemes investments in financial instruments for which a full look-through has been unavailable have been reclassified to collective investment schemes.
- 1.2.5 Intermediary receivables these have been reclassified to technical provisions.
- 1.2.6 Reinsurance share of unearned premiums and other technical provisions these are not recognised on the Solvency II balance sheet as they are non-cash settled balances. Instead, the expected claims payable on unearned premiums are recorded within reinsurance share of technical provisions.
- 1.2.7 Cash and cash equivalents financial instruments displaying features like debt or equity have been looked through on the Solvency II balance sheet and removed from cash and cash equivalents. The value of cash and cash equivalents has been adjusted to reflect accrued income.
- 1.2.8 Prepayments and accrued income prepayments are not recognised on the Solvency II balance sheet as they are non-cash settled balances, whereas accrued income on cash and bonds have been reversed and included in the valuation of the underlying asset.
- 1.2.9 Deferred acquisition costs these are not recognised on the Solvency II balance sheet as they are non-cash settled balances.
- 1.2.10 Other assets other assets have been moved to technical provisions where they are technical in nature.
- 1.2.11 Deferred tax asset valued based on the expected tax benefit once the valuation adjustments to transition to solvency valuations unwind.
- 1.2.12 Derivatives these are reclassified under solvency to recognise exposures gross of any netting arrangements applied under GAAP accounting.

2. Technical Provisions

- 2.1 The GAAP accounts of both the Group and Company include provisions for claims incurred based on earned premiums which consider all reasonably foreseeable best estimates. This includes reserves for claims incurred plus a provision for claims incurred but not yet reported ('IBNR'). The Group and the Company also considers any amounts recoverable from reinsurance contracts in respect of its claims reserves and IBNR.
- 2.2 The technical provisions by line of business as at 31 December 2018 are as follows:

Line of business	Technical provisions (excluding risk margin) (£'000)	Risk margin (£'000)	Technical provisions (£'000)
Fire and other damage to property insurance	3,258	243	3,501
General liability insurance	5,425	341	5,766
Credit and suretyship insurance	1,301	120	1,421
Legal expenses insurance	-2,447	164	-2,283
Assistance	2	1	3
Miscellaneous financial loss insurance	11,730	962	12,692
Total	19,269	1,831	21,100

As at 31 December 2017 these were:

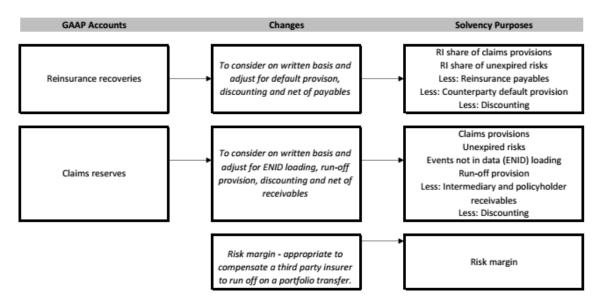
Line of business	Technical provisions (excluding risk margin) (£'000)	Risk margin (£'000)	Technical provisions (£'000)
Fire and other damage to property insurance	2,546	1,397	3,943
General liability insurance	2,486	1,064	3,550
Credit and suretyship insurance	343	17	360
Legal expenses insurance	-4,023	154	-3,869
Assistance	14	0	14
Miscellaneous financial loss insurance	11,232	1,229	12,461
Total	12,598	3,861	16,459

Negative technical provisions arise where future premiums exceed provisions for claims.

- 2.3 The key areas of uncertainty around technical provisions are as follows:
 - 2.3.1 Estimation of outstanding loss reserves ('OSLR') while information about claims is generally available, assessing the cost of settling the claim is subject to some uncertainty.
 - 2.3.2 Estimation of the losses relating to claims IBNR this is generally subject to a greater degree of uncertainty than estimating the OSLR since the nature of the claims is not known at the time of reserving.
 - 2.3.3 Estimation of claims arising on business which have not yet expired ('unexpired risks')
 this is uncertain as the claims have not yet been incurred but are expected to be incurred on the business which the Company has written.
 - 2.3.4 Market environment changes in the market environment increase the inherent uncertainty affecting the business. Claims inflation, legal changes (especially on the

ATE book), perceived regulatory risk and jurisdictional reputation have all impacted the market environment in recent years.

- 2.3.5 Events not in data ('ENID loading') estimating a provision for events not in data is subject to considerable uncertainty as the events being reserved have not been observed.
- 2.3.6 Run-off expenses the estimation of the change in expense base for run-off of the Company is inherently uncertain due to the estimations around the period of the run-off, base costs and inflation.
- 2.3.7 Risk margin the risk margin, being the margin payable to transfer the business to another insurance carrier, is uncertain due to the requirement to forecast future solvency capital requirements over the period of a run-off. This therefore shares the same uncertainties of the run off expenses provision considered at [2.3.6], as well as the inherent uncertainties around forecasting future solvency capital requirements.
- 2.4 The Company manages the risks around these uncertainties via the following actions:
 - 2.4.1 Ongoing monitoring of claims including regular reviews of claims handling functions.
 - 2.4.2 Maintaining reinsurance arrangements to limit the impact of adverse claims development (see [2.8]).
 - 2.4.3 Internal controls through the underwriting committee and actuarial function which monitor claims development and reinsurance arrangements.
 - 2.4.4 Regular external actuarial reviews.
- 2.5 The changes required to transition from GAAP accounts to technical provisions for solvency purposes are consistent and are noted below:



We shall consider each of these adjustments to transition from GAAP accounts to solvency technical provisions.

- 2.5.1 Claims provisions In line with GAAP reserves the Company evaluates the claims provisions on a best estimate basis, albeit it on a cash flow basis and with the removal of unearned premium reserves. The Company has considered whether adjustments may be required as a result of contract boundaries and has provided for bound but not incepted premiums and claims.
- 2.5.2 Reinsurance share of claims provisions Expected proportional reinsurance recoveries are allowed for by the Group and Company on the same basis as the claims provisions in paragraph [2.5.1].
- 2.5.3 Unexpired risks The Group and Company has estimated the claims which will be payable on unexpired risks (sometimes termed 'premium provisions') based on the ultimate loss ratios and large loss experience from the claims provisions. The premium provision as at 31 December 2018 is £25,929,062, (31 December 2017, £18,062,781).

The unexpired risk reserve in the GAAP accounts has been reversed for the purposes of the Solvency II balance sheet.

2.5.4 Reinsurance share of unexpired risks - The Group and Company has estimated the amounts recoverable on unexpired risks (sometimes termed 'premium provisions') based on the ultimate loss ratios and large loss experience from the claims provisions. The reinsurance share of premium provisions as at 31 December 2018 is £9,877,276 (31 December 2017, £351,547).

The reinsurance share of the unexpired risk reserve in the GAAP accounts has been reversed for the purposes of the Solvency balance sheet.

- 2.5.5 Intermediary and policyholder receivables Intermediary and policyholder receivables are netted off the technical provisions for solvency purposes. The company recognises premium receivables in respect of risks that are bound but not incepted (BBNI) which are not included in the GAAP receivables and are netted off the technical provisions for solvency purposes. There are otherwise no valuation differences between GAAP accounts and intermediary and policyholder receivables for solvency purposes. The insurance receivables as at 31 December 2018 is £17,933,968 (31 December 2017, £17,688,046).
- 2.5.6 Other receivables and payables in technical provisions Other receivables and payables, notably claims funds held by intermediaries and commissions payable to intermediaries, are netted off the technical provisions for solvency purposes. The Company has estimated the other receivables and payables which will be payable on premium provisions and added these to those recorded in the GAAP accounts in respect of the claims provisions. The net receivables as at 31 December 2018 were finil, (31 December 2017, finil).
- 2.5.7 Reinsurance payables Net reinsurance payables are netted off the reinsurance recoveries for solvency purposes. There are no valuation differences between GAAP accounts and net reinsurance payables for solvency purposes. The reinsurance payables as at 31 December 2018 are £4,249,315 (31 December 2017, £87,370).

2.5.8 Events not in data loading - Technical provisions for solvency purposes are required to allow for all possible events, including those that may not have been historically realised before. Such events not presented in a set of observable historical loss date are often called ENID. This is a difference in valuation methodology compared to the GAAP accounts which consider best estimates which can be reasonably foreseen, and therefore leads to a loading on the technical provisions to consider the probability weighted effect of events which have not previously been observed.

The Group and Company have undertaken an assessment of previously unobserved events for each line of business and sought to consider the probability weighted effect of such events. As such, the ENID loading applied by the Group and Company as at 31 December 2018 was £115,937 (31 December 2017, £128,021), driven primarily by dommages ouvrages and warranty books.

2.5.9 Counterparty default provision - The Group and Company have considered a provision for default by one or more of its reinsurance providers. The provision is based on the total exposure to the counterparty, the rating of the counterparty and the existence of any collateral arrangements with the counterparty. The Group and Company estimate the counterparty default provision and considers each of the exposures, net of collateral arrangements in existence, apply the estimated probability of default by rating, and derive a weighted average probability of default.

The Group and Company have calculated the weighted average probability of default of reinsurers as 0.10%, and thus the counterparty default adjustment is £37,847.

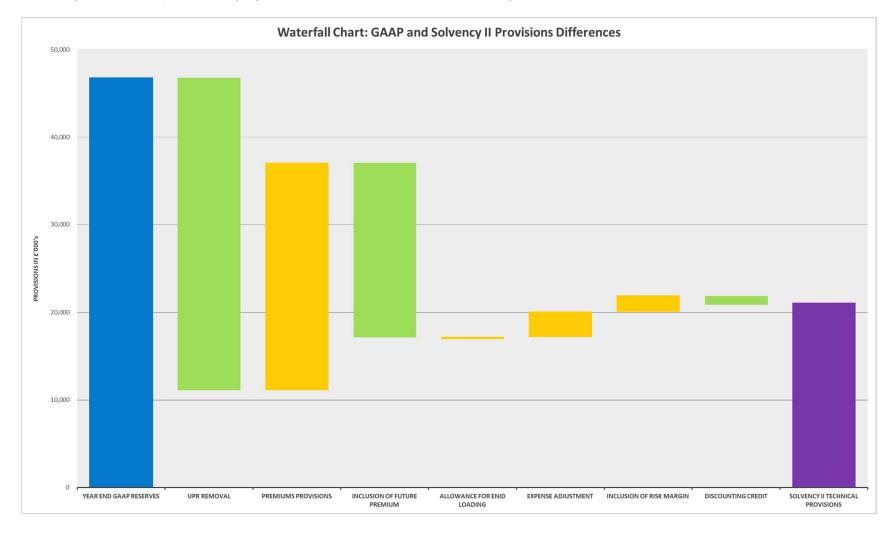
2.5.10 Run-off provision - Technical provisions for solvency purposes are required to take account of all expenses that will be incurred in servicing insurance obligations. This is commonly referred to as a 'run-off' provision as it therefore considers all future expenses which would be incurred to allow the existing obligations to run-off.

The Group and Company have considered a run-off period of seven years to cover the longest running part of the book and estimated the level of future expenses based on the current level of expenses, considering the decrease in activity in the period, underlying expense inflation and an estimated minimum level of costs which would be incurred in any one year. The run-off provision applied by the Group and Company as at 31 December 2018 was £2,932,685, (31 December 2017, £3,940,397).

- 2.5.11 Discounting Discounting has been applied in the technical provisions based on a weighted average of the yield curves as at 31 December 2018 as issued by the European Insurance and Occupational Pensions Authority ('EIOPA'). The impact of discounting on the technical provisions is £1,031,202, and on the reinsurance share of technical provisions the impact of discounting is £696,201.
- 2.5.12 Risk Margin The risk margin has been considered to ensure that the value of the technical provisions is equivalent to the amount that would be expected to have to be paid to a third-party insurance Company in order to take over and meet the insurance obligations of the Company. The risk margin has been calculated based on the estimated capital requirements to run off the Company's obligations and applying a cost of capital of 6%.

The capital required to run-off the portfolio is based on the future estimated SCRs, taking account of underwriting risk and reinsurance counterparty risk. This results in a risk margin of £1,831,108.

2.6 Neither the Group nor the Company have applied the matching adjustment, volatility adjustment, transitional risk-free interest term structure or the transitional deduction in calculating its technical provisions.



2.7 The changes to technical provisions highlighted above are reflected in the waterfall diagram below:

2.8 The key reinsurance arrangements in place at 31 December 2018 are as follows:

Class of Business	Territory	Reinsurer	Туре	Shar e	Period of Cover (Start)	Period of Cover (End)
Commercial ATE	England and Wales	AmTrust International Insurance Ltd	Quota Share	50%	01 April 2011	31 March 2012
Commercial ATE	· · · · · · · · · · · · · · · · · · ·		Quota Share	50%	01 April 2012	31 March 2013
Commercial ATE	England and Wales	AmTrust International Insurance Ltd	Quota Share	50%	01 April 2013	31 March 2014
Commercial ATE	United Kingdom	WR Berkley Insurance (Europe) Ltd	Quota Share	50%	01 August 2014	31 July 2015
Commercial ATE	United Kingdom	WR Berkley Insurance (Europe) Ltd	Quota Share	50%	01 August 2015	31 July 2016
Travel	Worldwide	GBG Insurance Limited	Quota Share	100%	01 November 2016	Effective
Surety Bonds	United Kingdom and Ireland	Builders Reinsurance Company SA	Quota Share	90%	01 January 2017	Effective
Insurance Bonds	Open	Barents Re Reinsurance Company Inc.	Quota Share	100%	01 October 2016	Effective
Surety Bonds	Spain	Swiss Reinsurance Company Munich Reinsurance Company DEVK Reinsurance Company Trans Re	Quota Share	80%	01 October 2017	31 January 2019
French DO & DC	France	Ocean International Reinsurance Company Ltd	Quota Share	100%	All years	All years
Whole account (except bonds, teacher sickness, rental guarantee and French construction books)	Worldwide	Ocean International Reinsurance Company Ltd	Quote Share	100%	01 January 2017 01 January 2018	31 December 2017 31 December 2018
Pet Dogs	Germany and Austria	Builders Reinsurance Company SA	Stop loss Reinsurance	100%	01 December 2018	30 November 2019

3. Other Liabilities

3.1 As at 31 December 2018 the Group recorded the following classes of liabilities for solvency purposes:

Liability	GAAP Accounts Value (£'000)	Solvency Value (£'000)	Explanation of Differences
Subordinated debt	0	0	Not applicable
Accruals and deferred income	1,171	1,171	Not applicable
Reinsurance accounts payable	4,249	0	Commissions payable to intermediaries reclassified to technical provisions (see [2.5.6])
Other creditors, including corporation tax and IPT	5,685	5,808	Deferred tax adjustment

There have been no valuation adjustments for solvency purposes.

As at 31 December 2017 these were:

Liability	GAAP Accounts Value (£'000)	Solvency Value (£'000)	Explanation of Differences
Subordinated debt	0	-	Reclassified to tier 2 capital. See section E.
Accruals and deferred income	1,171	1,171	Not applicable
Reinsurance accounts payable	4,482	0	Commissions payable to intermediaries reclassified to technical provisions (see [2.5.6])
Other creditors, including corporation tax and IPT	5,842	6,251	Deferred tax adjustment

3.2 As at 31 December 2018 the Company recorded the following classes of liabilities for solvency purposes:

Liability	GAAP Accounts Value (£'000)	Solvency Value (£'000)	Explanation of Differences
Subordinated debt	0	-	Reclassified to tier 2 capital. See section E.
Accruals and deferred income	1,164	1,164	Not applicable
Reinsurance accounts payable	4,249	0	Commissions payable to intermediaries reclassified to technical provisions (see [2.5.6])
Other creditors, including corporation tax and IPT	5,685	5,808	Deferred tax adjustment

There have been no valuation adjustments for solvency purposes.

As at 31 December 2017 these were:

Liability	GAAP Accounts Value (£'000)	Solvency Value (£'000)	Explanation of Differences
Subordinated debt	0	0	Reclassified to tier 2 capital. See section E.
Accruals and deferred income	91	91	Not applicable
Reinsurance accounts payable	87	0	Commissions payable to intermediaries reclassified to technical provisions (see [2.5.6])
Other creditors, including corporation tax and IPT	8,543	8,543	Not applicable

There have been no valuation adjustments for solvency purposes.

4. Alternative Methods for Valuation

Not applicable for the Group or Company.

5. Any Other Information

Not applicable for the Group or Company.

E. Capital Management

1. Own Funds

- 1.1. The Group and the Company undertake an ORSA exercise at least annually or when the risk profile of the Group or Company changes. The ORSA exercise incorporates the business planning process which is typically considered over a three-year time horizon. There have been no significant changes in the reporting period.
- 1.2. The Company and Group classifies its own funds as tier 1, tier 2 or tier 3 depending on the characteristics of the capital. Tier 1 capital is the best form of capital for the purposes of absorbing losses.

The Group's own funds are as follows.

Own fund item	Tier	£′000	%
Ordinary share capital (gross of own shares)	1	61	0.39%
Share premium account related to ordinary share capital	1	9,187	59.04%
Reconciliation reserve	1	6,312	40.57%
		15,560	100%

The Company's own funds are as follows.

Own fund item	Tier	£′000	%
Ordinary share capital (gross of own shares)	1	44	0.28%
Share premium account related to ordinary share capital	1	8,414	53.91%
Reconciliation reserve	1	7,149	45.81%
		15,607	100%

The reconciliation reserve represents retained earnings and reconciliation adjustments from GAAP balance sheet to SII balance sheet.

1.3. The eligible capital which may be used towards meeting the Solvency Capital Requirement ('SCR') and Minimum Capital Requirement ('MCR') of the Company are as follows:

Own fund item	Tier	Eligible capital for the SCR 2018 (£'000)	Eligible capital for the MCR 2018 (£'000	Eligible capital for the SCR 2017 (£'000)	Eligible capital for the MCR 2017 (£'000)
Ordinary share capital (gross of own shares)	1	44	44	26	26
Share premium account related to ordinary share capital	1	8,414	8,414	3,432	3,432
Reconciliation reserve	1	7,149	7,149	92	92
		15,607	15,607	3,550	3,550

Reported own funds for the company at 31 December 2018 were £15,607k (all tier 1 and eligible capital).

- 2. Solvency Capital Requirements & Minimum Capital Requirements
- 2.1. The SCR of the Group as at 31 December 2018 was £11,889k. The MCR of the Group as at 31 December 2018 was £3,288k.
- 2.2. The SCR of the Company as at 31 December 2018 was £11,889k. The MCR of the Company as at 31 December 2018 was £3,288k.
- 2.3. The SCR of the Company is made up as follows:
 - 2.3.1. The Company is exposed to market risks derived predominately from the assets held by the Company to meet its insurance liabilities, although exposures to shocks in interest rates and currency rates also considered in the exposure from underwriting risks.

	201	18	20	17
MARKET RISK	Company (£'000)	Group (£′000)	Company (£'000)	Group (£′000)
Interest rate risk	200,959	200,959	380,392	356,978
Spread risk	789,194	789,194	788,146	788,146
Equity risk	-	-	-	-
Currency risk	2,099,154	2,099,154	1,056,873	913,627
Property risk	136,250	136,250	125,000	125,000
Concentration risk	203,777	203,777	116,274	109,864
Market risk diversification	(895,656)	(895,656)	(722,718)	(676,297)
MARKET RISK TOTAL	2,533,678	2,533,678	1,743,967	1,617,318

2.3.2. The Company and Group are exposed to counterparty risks in the form of cash deposits and recoveries from reinsurers (type 1) and from receivables from intermediaries, policyholders and other debtors (type 2).

	20	018	2	017
COUNTERPARTY RISK	Company (£'000)	Group (£′000)	Company (£'000)	Group (£′000)
Type 1 risk	956,679	956,679	425,787	484,297
Type 2 risk	1,046,455	1,046,455	-	1,634,477
Market risk diversification	(129,536)	(129,536)	-	(95,555)
COUNTERPARTY RISK TOTAL	1,874,028	1,874,208	425,787	2,023,220

2.3.3. The Company and Group are exposed to non-life underwriting risk as a result of the insurance policies it sells. The risks are based on volatility around earned premiums and claims reserves, and to catastrophe events to which the Company and Group may be exposed.

	20)18	20	17
NON-LIFE UNDERWRITING RISK	Company (£'000)	Group (£′000)	Company (£'000)	Group (£′000)
Premium and reserve risk	8,024,961	8,024,961	12,184,292	9,316,880
Lapse risk	2,321,713	2,321,713	2,129,642	2,290,934
Catastrophe Risk	2,118,924	2,118,924	1,551,464	540,855
Non-life diversification	(3,367,118)	(3,367,118)	(3,025,961)	(2,408,818)
NON-LIFE UNDERWRITING RISK				
TOTAL	9,098,480	9,098,480	12,839,440	9,739,851

2.3.4. The final solvency capital requirement of the Company and Group is the aggregation of the market, counterparty and non-life underwriting risks, less a credit for diversification, and then an additional charge to represent the operational risks faced by the Company and Group.

	20	2018		17
SOLVENCY CAPITAL REQUIREMENT	Company (£'000)	Group (£'000)	Company (£'000)	Group (£'000)
Market risks	2,533,678	2,533,678	1,743,967	1,617,318
Counterparty risks	1,874,028	1,874,028	425,787	2,023,220
Non-life underwriting risks	9,098,480	9,098,480	12,839,440	9,739,851
Basic SCR diversification	(2,385,707)	(2,385,707)	(1,403,759)	(1,943,956)
Operational risks	656,156	656,156	592,864	491,879
SOLVENCY CAPITAL				
REQUIREMENT	11,776,635	11,776,635	14,198,299	11,928,313

- 2.4 Neither the Group nor the Company have utilised simplified calculations in applying the standard model and there has been no use of undertaking specific parameters in the non-life underwriting risk calculations.
- 2.5 The inputs used to calculate the MCR of the Company are as follows:

Line of business	Net (of reinsurance) best estimate and technical provisions calculated as a whole (£'000)	Net (of reinsurance) written premiums in the last 12 months (£'000)
Accident		
Sickness		
Fire and natural forces		
Damage to Property		
General Liability		
Suretyship		181,314
Miscellaneous Financial Loss	11,554,020	
Legal expenses		
Assistance	2,062	

2.6 This is the third period in which the Solvency Capital Requirement and Minimum Capital Requirement have been reported.

3. Non-Compliance with the MCR and Non-Compliance with the SCR

- 3.1 The Company has not maintained capital sufficient to meet its minimum capital requirement or solvency capital requirement throughout the period covered by this report.
- 3.2 However, a remediation plan was adopted. The remediation plan consists of a 100% whole book quota share from 1 January 2017 to 31 December 2018, 100% quota share of all years of the French construction book back to inception, withdrawal from the French construction and rental guarantee markets, and £5m of capital injected by the shareholders. The effects of these actions were that the Company originally reported a SCR solvency ratio of 164.36% and an MCR ratio of 547.34%, at 31 December 2018. This re-submitted SFCR now reports an updated SCR solvency ratio of 132.5% and an MCR ratio of 474.62%. The Group originally reported a SCR solvency ratio of 163.69% and an MCR ratio of 545.35%. This re-submitted SFCR now reports an updated SCR solvency ratio of 132.12% and an MCR ratio of 473.18%.

4. Any Other Information

The Directors do not consider that there is any further information which should be disclosed regarding the capital management of the Company.

F. Quantitative Reporting Templates

FOCUS HOLDINGS (GIBRALTAR) LIMITED

Annual QRTs 2018

]
		Solvency II value
	Assets	C0010
R0030	Intangible assets	0
R0040	Deferred tax assets	0
R0050	Pension benefit surplus	0
R0060	Property, plant & equipment held for own use	0
R0070	Investments (other than assets held for index-linked and unit-linked contracts)	27,764
R0080	Property (other than for own use)	545
R0090	Holdings in related undertakings, including participations	0
R0100	Equities	0
R0110	Equities - listed	0
R0120	Equities - unlisted	0
R0130	Bonds	8,527
R0140	Government Bonds	0
R0150	Corporate Bonds	8,527
R0160	Structured notes	0
R0170	Collateralised securities	0
R0180	Collective Investments Undertakings	1,830
R0190	Derivatives	8,119
R0200	Deposits other than cash equivalents	8,743
R0210	Other investments	0
R0220	Assets held for index-linked and unit-linked contracts	0
R0230	Loans and mortgages	0
R0240	Loans on policies	0
R0250	Loans and mortgages to individuals	0
R0260	Other loans and mortgages	0
R0270	Reinsurance recoverables from:	13,403
R0280	Non-life and health similar to non-life	13,403
R0290	Non-life excluding health	13,403
R0300	Health similar to non-life	0
R0310	Life and health similar to life, excluding health and index-linked and unit-linked	0
R0320	Health similar to life	0
R0330	Life excluding health and index-linked and unit-linked	0
R0340	Life index-linked and unit-linked	0
R0350	Deposits to cedants	0
R0360	Insurance and intermediaries receivables	0
R0370	Reinsurance receivables	0
R0380	Receivables (trade, not insurance)	0
R0390	Own shares (held directly)	0
R0400	Amounts due in respect of own fund items or initial fund called up but not yet noted in	0
D0/10	Amounts due in respect of own fund items or initial fund called up but not yet paid in Cash and cash equivalents	10,552
	Any other assets, not elsewhere shown	38
KU42U		30

51,757

- R0420Any other assets, not elsewhere shownR0500Total assets

	Liabilities
R0510	Technical provisions – non-life
R0520	Technical provisions – non-life (excluding health)
R0530	TP calculated as a whole
R0540	Best Estimate
R0550	Risk margin
R0560	Technical provisions - health (similar to non-life)
R0570	TP calculated as a whole
R0580	Best Estimate
R0590	Risk margin
R0600	Technical provisions - life (excluding index-linked and unit-linked)
R0610	Technical provisions - health (similar to life)
R0620	TP calculated as a whole
R0630	Best Estimate
R0640	Risk margin
R0650	Technical provisions – life (excluding health and index-linked and unit-linked)
R0660	TP calculated as a whole
R0670	Best Estimate
R0680	Risk margin
R0690	Technical provisions – index-linked and unit-linked
R0700	TP calculated as a whole
R0710	Best Estimate
R0720	Risk margin
R0740	Contingent liabilities
R0750	Provisions other than technical provisions
R0760	Pension benefit obligations
R0770	Deposits from reinsurers
R0780	
R0790	
R0800	Debts owed to credit institutions
R0810	
R0820	Insurance & intermediaries payables
R0830	Reinsurance payables
R0840	Payables (trade, not insurance)
R0850	Subordinated liabilities
R0860	Subordinated liabilities not in Basic Own Funds
R0870	
R0880	
POOO	Total liabilities

R0900	Total	liabilities	5

R1000 Excess of assets over liabilities

Solvency II value
C0010
21,100
21,100
0
19,269
1,831
0
0
0
0
0
0
0
0
0
0
0
0
0
0
0
0 0
0
0
0
123
10,313
0
0
0
0
4,644
0
0
0
18
36,198
15,560

G.05.01.02.01 - Premiums, claims and expenses by line of business - Table 1

				Line of Busi	ness for: non-life insurar	nce and reinsurance oblig	ations (direct business an	d accepted proportional	reinsurance)				Line	of Business for: accepted	d non-proportional reinsur	ance	
	Medical expense insurance	Income protection insurance	Workers' compensation insurance	Motor vehicle liability insurance	Other motor insurance	Marine, aviation and transport insurance	Fire and other damage to property insurance	General liability insurance	Credit and suretyship insurance	Legal expenses insurance	Assistance	Miscellaneous financial loss	Health	Casualty	Marine, aviation, transport	Property	Total
	C0010	C0020	00030	C0040	C0050	00060	C0070	C0080	C0090	C0100	C0110	C0120	00130	C0140	C0150	C0160	00200
Premiums written																	
R0110 Gross - Direct Business	0	0	0	0	0	0	5,739	5,887	2,544	588	26	21.709					36,493
R0120 Gross - Proportional reinsurance accepted R0130 Gross - Non-proportional reinsurance accepted						0	0			0			0	0	0	0	, , , , , , , , , , , , , , , , , , ,
R0130 Reinsurers' share	0	0	0	0	0	0	10.464	9,174	2.363	8.328	36	30.632	0	ñ	ñ	0	60.996
R0200 Net	0	ō	Ō	ō	Ö	Ö	-4.725	-3.287	181	-7.740	-10	-8.923	0	ō	0	ō	-24.504
Premiums earned																	
R0210 Gross Direct Business	0	0	0	0	0	0	2,301	1,667	1,548	588	18	15,749					21,872
R0220 Gross - Proportional reinsurance accepted R0230 Gross - Non-proportional reinsurance accepted													0	0		0	, v
R0250 Reinsurers' share	0	0	0	0	0	0	1.882	1.647	1.415	8 328	24	13.570	0	0	0	0	26,866
R0300 Net	0	Ö	Ö	0	Ŭ Ŭ	Ö	419	20	134	-7.740	+5	2,179	0	Ö	0	0	-4,994
Claims incurred																	
R0310 Gross - Direct Business	0	0	0	0	0	0	870	1.064	1.468	1.476	3	13,404			1		18,284
R0320 Gross - Proportional reinsurance accepted R0330 Gross - Non-proportional reinsurance accepted		-	-			0	0		0	0		0	0	0		0	U
R0340 Reinsurers' share	0	0	0	0	0	0	1 182	1.438	1 164	2 995	10	9 924	0	ň	0	0	16,713
R0400 Net	ň	ň	ň	ň	ň	ň	-312	-374	303	-1.519	-7	3,480	ň	ň	ň	ň	1.571
Changes in other technical provisions																	
R0410 Gross - Direct Business	0	0	0	0	0	0	0	0	0	0	0	-601			ļ		-601
R0420 Gross Proportional reinsurance accepted	0	0	0	0	0	0	0	0	0	0	0	0	-				0
R0430 Gross - Non- proportional reinsurance accepted R0440 Reinsurers'share	0	0	0	0	0	0	0	0	0	0	0		0	ů ř	0	0	No.
R0500 Net	ů l	ñ	ň	ň	ň	ñ	ñ	Ő	ů	ň	ň	-601	ů.	ñ	ň	ů l	-601
R0550 Expenses incurred	Ő	Ő	Ő	Ő	Ŏ	Ő	383	393	170	-4.722	2	1.529	Ô	Ő	Ő	Ő	-2.245
R1200 Other expenses					1	1						1					0
R1300 Total expenses			1									II			1		-2.245

G.23.01.22 - Own funds

			Tier 1 -	Tier 1 -		
		Total	unrestricted	restricted	Tier 2	Tier 3
	Dacia our funde bafore deduction for participations in other financial sector	C0010	C0020	C0030	C0040	C0050
R0010	Basic own funds before deduction for participations in other financial sector Ordinary share capital (gross of own shares)	61	61		0	
	Non-available called but not paid in ordinary share capital at group level	0	0	j <u> </u>	0	j
	Share premium account related to ordinary share capital	9,187	9,187		0	
	Initial funds, members' contributions or the equivalent basic own - fund item for mutual and mutual-type undertakings Subordinated mutual member accounts	0	0	0	0	0
	Non-available subordinated mutual member accounts at group level	0		0	0	0
	Surplus funds	0	0			
	Non-available surplus funds at group level	0	0			
	Preference shares	0		0	0	0
	Non-available preference shares at group level Share premium account related to preference shares	0		0	0	0
	Non-available share premium account related to preference shares at group level	0		0	0	0
	Reconciliation reserve	6,312	6,312			
	Subordinated liabilities Non-available subordinated liabilities at group level	0		0	0	0
	An amount equal to the value of net deferred tax assets	0		0		0
	The amount equal to the value of net deferred tax assets not available at the group level	0				0
	Other items approved by supervisory authority as basic own funds not specified above	0	0	0	0	0
	Non available own funds related to other own funds items approved by supervisory authority Minority interests (if not reported as part of a specific own fund item)	0	0	0	0	0
	Non-available minority interests at group level	0	0	0	0	0
	Own funds from the financial statements that should not be represented by the reconciliation reserve and do not					Î
R0220	meet the criteria to be classified as Solvency II own funds Own funds from the financial statements that should not be represented by the reconciliation reserve and do not meet the	0		·		
	criteria to be classified as Solvency II own funds Deductions					1
R0230	Deductions for participations in other financial undertakings, including non-regulated undertakings carrying out financial activitie	0	0	0	0	0
R0240	whereof deducted according to art 228 of the Directive 2009/138/EC	0	0	0	0	
	Deductions for participations where there is non-availability of information (Article 229)	0	0	0	0	0
	Deduction for participations included by using D&A when a combination of methods is used Total of non-available own fund items	0	0	0	0	0
	Total deductions	0	0	0	0	0
R0290	Total basic own funds after deductions	15,560	15,560	0	0	0
	Ancillary own funds					-
	Unpaid and uncalled ordinary share capital callable on demand Unpaid and uncalled initial funds, members' contributions or the equivalent basic own fund item for mutual and mutual - type	0			0	
R0310	undertakings, callable on demand	0			0	
	Unpaid and uncalled preference shares callable on demand	0			0	0
	A legally binding commitment to subscribe and pay for subordinated liabilities on demand	0			0	0
	Letters of credit and guarantees under Article 96(2) of the Directive 2009/138/EC Letters of credit and guarantees other than under Article 96(2) of the Directive 2009/138/EC	0			0	0
	Supplementary members calls under first subparagraph of Article 96(3) of the Directive 2009/138/EC	0			0	
	Supplementary members calls - other than under first subparagraph of Article 96(3) of the Directive 2009/138/EC	0			0	0
	Non available ancillary own funds at group level Other ancillary own funds	0			0	0
	Total ancillary own funds	0	· ·		0	0
	Own funds of other financial sectors					
R0410	Credit institutions, investment firms, financial institutions, alternative investment fund managers, UCITS management	0	0	0	0	
P0/20	companies – total Institutions for occupational retirement provision	0	0	0	0	0
	Non required and the carbon and the provision	0	0	0	0	0
	Total own funds of other financial sectors	0	0	0	0	0
0.450	Own funds when using the D&A, exclusively or in combination of method 1					
R0450	Own funds aggregated when using the D&A and combination of method	0	0	0	0	0
.0+00	Own funds aggregated when using the D&A and a combination of method net of IGT					
R0520	Total available own funds to meet the consolidated group SCR (excluding own funds from other financial sector and from the undertakings included via D&A)	15,560	15,560	0	0	0
	Total available own funds to meet the minimum consolidated group SCR	15,560	15,560	0	0	
	Total eligible own funds to meet the consolidated group SCR (excluding own funds from other financial sector and from the Total eligible own funds to meet the minimum consolidated group SCR	<u>15,560</u> 15,560	15,560 15,560	0	0	0
10070	Consolidated Group SCR	15,560	15,560	0	0	
R0610	Minimum consolidated Group SCR	3,288				<u> </u>
R0630	Ratio of Eligible own funds to the consolidated Group SCR (excluding other financial sectors and the undertakings included via D&A)					
	Ratio of Eligible own funds to Minimum Consolidated Group SCR Total eligible own funds to meet the group SCR (including own funds from other financial sector and from the	4.7318				
R0660 R0670	undertakings included via D&A) SCR for entities included with D&A method	15,560	15,560	0	0	0
R0680	Group SCR	11,777				
R0690	Ratio of Eligible own funds to group SCR including other financial sectors and the undertakings included via D&A	1.3212				
	Reconciliation reserve	C0060				
	Excess of assets over liabilities Own shares (held directly and indirectly)	15,560 0				
	Forseeable dividends, distributions and charges	0				1
	Other basic own fund items	9,248				İ
R0740	Adjustment for restricted own fund items in respect of matching adjustment portfolios and ring fenced funds	0				
	Other non available own funds	0				
NU/0U	Reconciliation reserve before deduction for participations Expected profits	6,312				
0770	Expected profits included in future premiums (EPIFP) - Life business	0		i		1
R0770						
R0780	Expected profits included in future premiums (EPIFP) - Non- life business Total Expected profits included in future premiums (EPIFP)	4,452				

G.25.01.22 - Solvency Capital Requirement - for undertakings on Standard Formula

	Gross solvency capital requirement	USP	Simplifications
	C0110	C0090	C0120
R0010 Market risk	2,534		
R0020 Counterparty default risk	1,874		
R0030 Life underwriting risk	0		
R0040 Health underwriting risk	0		
R0050 Non-life underwriting risk	9,098		
R0060 Diversification	-2,386		
R0070 Intangible asset risk	0		
R0100 Basic Solvency Capital Requirement	11,120		

	Calculation of Solvency Capital Requirement	C0100
R0130	Operational risk	656
R0140	Loss-absorbing capacity of technical provisions	0
R0150	Loss-absorbing capacity of deferred taxes	0
R0160	Capital requirement for business operated in accordance with Art. 4 of Directive 2003/41/EC	0
R0200	Solvency capital requirement excluding capital add-on	11,777
R0210	Capital add-on already set	0
R0220	Solvency capital requirement	11,777
	Other information on SCR	
R0400	Capital requirement for duration-based equity risk sub-module	0
R0410	Total amount of Notional Solvency Capital Requirements for remaining part	0
R0420	Total amount of Notional Solvency Capital Requirements for ring fenced funds	0
R0430	Total amount of Notional Solvency Capital Requirements for matching adjustment portfolios	0
R0440	Diversification effects due to RFF nSCR aggregation for article 304	0
R0470	Minimum consolidated group solvency capital requirement	3,288
	Information on other entities	
R0500	Capital requirement for other financial sectors (Non-insurance capital requirements)	0
	Capital requirement for other financial sectors (Non-insurance capital requirements) - Credit	
R0510	institutions, investment firms and financial institutions, alternative investment funds	0
	managers, UCITS management companies	
R0520	Capital requirement for other financial sectors (Non-insurance capital requirements) -	0
KU52U	Institutions for occupational retirement provisions	0
	Capital requirement for other financial sectors (Non-insurance capital requirements) - Capital	
R0530	requirement for non- regulated entities carrying out financial activities	0
	requirement for non-regulated entities callying out financial activities	
R0540	Capital requirement for non-controlled participation requirements	0
R0550	Capital requirement for residual undertakings	0
	Overall SCR	
R0560	SCR for undertakings included via D and A	0
R0570	Solvency capital requirement	11,777

_	C0100
	656
	0
	656 0 0
	0
	11,777
	0
	0 11,777
	0
	0 0 0
	0
	0
	0
	3,288
	0
	0
	0
	0
F	0
	0
Ì	
Ē	0

G.32.01.22 - Undertakings in the scope of the group

Г

	C0010	C0020	C0030	C0040	C0050	C0060	C0070	C0080	C0180	C0190	C0200	C0210	C0220	C0230	C0240	C0250	C0260
_											Crite	eria of influence			Inclusion in the sco	ope of Group supervision	Group solvency calculation
	Country	Identification code of the undertaking	Type of code of the ID of the undertaking		Type of undertaking	Legal form	Category (mutual/non mutual)	Supervisory Authority	% capital share	% used for the establishment of consolidated accounts	% voting rights	Other criteria	Level of influence	Proportional share used for group solvency calculation	YES/NO	Date of decision if art. 214 is applied	Method used and under method 1, treatment of the undertaking
	C0010	C0020	C0030	C0040	C0050	C0060	C0070	C0080	C0180	C0190	C0200	C0210	C0220	C0230	C0240	C0250	C0260
1	GB	213800HEGZ3KK1RYWY69	LEI	casta European Insurance Company Limite	2	limited company	2	Financial Services Co	100.0000	100.0000	100.0000		1	100.0000	1		1
	GB	213800SAP8UHYTUNVU18	LEI	Focus Holdings (Gibraltar) Limited	5	limited company	2								1		1

ACASTA EUROPEAN INSURANCE COMPANY LIMITED

Annual QRTs 2018

Assets CO010 R030 Intangible assets 0 R040 Deferred tax assets 0 R050 Pension benefit surplus 0 R050 Property, plant & equipment held for own use 0 R050 Property, plant & equipment held for own use 0 R050 Property (ther than assets held for index-linked and unit-linked contracts) 27,764 R0500 Equities in related undertakings, including participations 0 R0110 Equities - unlisted 0 R0110 Equities - unlisted 0 R0110 Equities - unlisted 0 R0110 Corporate Bonds 8,527 R0140 Government Bonds 0 R0150 Corporate Bonds 8,527 R0160 Structured notes 0 R0170 Collateralised securities 0 R0180 Collective Investments Modertakings R0220 Assets held for index-linked and unit-linked contracts 0 R0220 Lans and mortgages 0 <td< th=""><th></th><th></th><th>· · · · · · · · · · · · · · · · · · ·</th></td<>			· · · · · · · · · · · · · · · · · · ·
R0010 Intangible assets 0 R0010 Deferred tax assets 0 R0010 Property, plant & equipment held for own use 0 R0010 Property (other than assets held for index-linked and unit-linked contracts) 7,764 R0010 Property (other than assets held for index-linked and unit-linked contracts) 7,764 R0010 Equities 0 R0110 Equities - listed 0 R0110 Equities - unlisted 0 R0110 Equities - unlisted 0 R0110 Government Bonds 0 R0110 Gouteraliste securities 0 R0110 Collateraliste securities 0 R0110 Deformesties 0 R0110 Collateraliste securities 0 R0110 Deformestiments 0 R0110 Deformestiments 0 R0110 Deformestiments 0 R01110 Deformestis 0			Solvency II value
R0040 Deferred tax assets 0 R0040 Deferred tax assets 0 R0050 Pension benefit surplus 0 R0060 Property, plant & equipment held for own use 0 R0060 Property (other than assets held for index-linked and unit-linked contracts) 27.764 R0060 Property (other than assets held for index-linked and unit-linked contracts) 545 R0070 Investments (other than assets held for index-linked and unit-linked contracts) 0 R0110 Equities - listed 0 R0110 Equities - listed 0 R0110 Equities - listed 0 R0110 Government Bonds 8,527 R0110 Collateralised securities 0 R0110 Collateralised securities 0 R0110 Collateralised securities 0 R0110 Collateralised securities 0 R0110 Derivatives 8,119 R0200 Deposits to ther than cash equivalents 0 R0210 Charsen and mortgages 0 R0210 Loans and mortgages 0 R0220 Lass and mortgages 0 R0220 Lass and mortgages 0 R0220 Loans and mortgages 0 </th <th></th> <th>Assets</th> <th>C0010</th>		Assets	C0010
R0050 Pension benefit surplus 0 R0060 Property, plant & equipment held for own use 0 R0070 Investments (other than assets held for index-linked and unit-linked contracts) 27,764 R0080 Property (other than for own use) 545 R0090 Holdings in related undertakings, including participations 0 R0110 Equities - listed 0 R0110 Equities - unlisted 0 R0110 Government Bonds 8,527 R0160 Corporate Bonds 8,527 R0160 Structured notes 0 R0170 Collateralised securities 0 R0170 Collateralised securities 0 R0180 Collateralised securities 0 R0190 Deroisits other than cash equivalents 8,119 R0200 Deposits other than cash equivalents 0 R0210 Other index-linked and unit-linked contracts 0 R0210 Other index-linked and unit-linked contracts 0 R0210 Loans and mortgages 0 R02210 Loans and mortgages 0 R0220	R0030	Intangible assets	
R0000 Property, plant & equipment held for own use 0 R0070 Investments (other than assets held for index-linked and unit-linked contracts) 27,764 R0080 Property (other than for own use) 545 R0010 Equities in related undertakings, including participations 0 R0110 Equities - unlisted 0 R0110 Equities - unlisted 0 R0110 Equities - unlisted 0 R0110 Government Bonds 8,527 R0110 Government Bonds 0 R0110 Collective Investments Undertakings 0 R0110 Collective Investments Undertakings 0 R0110 Derivatives 8,119 R0120 Deposits other than cash equivalents 0 R0120 Deposits other than cash equivalents 0 R0120 Lans on policies 0 R0210 Lans on policies 0 R0220 Assets held for index-linked and unit-linked contracts 0 R0220 Lans on policies 0 R0240 Lans on policies 0 R0250 Lans on policies 0 R0240 Loans and mortgages 0 R0250 Non-life excluding health 13,403 <t< td=""><td>R0040</td><td>Deferred tax assets</td><td>0</td></t<>	R0040	Deferred tax assets	0
R0070 Investments (other than assets held for index-linked and unit-linked contracts) 27,764 R0060 Holdings in related undertakings, including participations 545 R0070 Equities - listed 0 R0110 Equities - unlisted 0 R0110 Government Bonds 0 R0110 Corporate Bonds 8,527 R0110 Collateralised securities 0 R0110 Collateralised securities 0 R0110 Deposits other than cash equivalents 8,119 R0200 Deposits other than cash equivalents 0 R0210 Derivatives 8,743 R0210 Loans and mortgages 0 R0220 Loans and mortgages to individuals 0 R0200 Other loans and mortgages trom: 13,403 R0200 Non-life and health similar to non-life 0 R0201 Life and health similar to non-life 0 R0201 Life excluding health and index	R0050	Pension benefit surplus	0
R0000Property (other than for own use)545R0000Equities0R0100Equities - listed0R0110Equities - listed0R0120Equities - unlisted0R0130Bonds8,527R0140Government Bonds0R0150Corporate Bonds8,527R0160Structured notes0R0170Collateralised securities0R0180Collective Investments Undertakings1,830R0190Derivatives8,119R0200Other investments0R0210Other investments0R0220Assets held for index-linked and unit-linked contracts0R0220Loans and mortgages0R0220Loans and mortgages0R0220Non-life and health similar to non-life13,403R0220Non-life and health similar to non-life0R0230Life and health similar to life0R0230Life and health and index-linked and unit-linked0R0230Life and health similar to life0R0240Colled and unit-linked0R0250Non-life excluding health13,403R0250Deposits to cedants0R0300Health similar to life0R0300Life excluding health and index-linked and unit-linked0R0300Life excluding health and index-linked and unit-linked0R0300Deposits to cedants0R0300Deposits to cedants	R0060	Property, plant & equipment held for own use	0
R0090Holdings in related undertakings, including participations0R0100Equities0R0110Equities - unlisted0R0120Equities - unlisted0R0130Government Bonds0R0140Government Bonds0R0150Corporate Bonds8,527R0160Structured notes0Collattralised securities0R0190Derivatives0R0200Deposits other than cash equivalents8,119R0210Deposits other than cash equivalents0R0220Assets held for index-linked and unit-linked contracts0R0220Loans and mortgages0R0220Loans and mortgages0R0220Non-life and health similar to non-life13,403R0220Non-life excluding health13,403R0230Life and health similar to life, excluding health and index-linked and unit-linked0R0230Life and health similar to life, excluding health and index-linked and unit-linked0R0300Health similar to life, excluding health and index-linked and unit-linked0R0300Life excluding health and index-linked and unit-linked0R0300Unite index-linked and unit-linked0R0300Life excluding health and index-linked and unit-linked0R0300Ife and health similar to life, excluding health and index-linked and unit-linked0R0300Life excluding health and index-linked and unit-linked0R0300Ife and health si	R0070	Investments (other than assets held for index-linked and unit-linked contracts)	27,764
R0100Equities0R0110Equities - listed0R0120Equities - unlisted0R0130Bonds8,527R0140Government Bonds0R0150Corporate Bonds8,527R0140Structured notes0R0170Collateratised securities0R0180Collective Investments Undertakings1,830R0190Collective Investments8,119R0200Deposits other than cash equivalents0R0220Assets held for index-linked and unit-linked contracts0R0220Loans and mortgages0R0220Loans and mortgages0R0220Collective Investments0R0220Loans and mortgages0R0220Loans and mortgages0R0220Non-life excluding health13,403R0220Non-life excluding health13,403R0230Life excluding health13,403R0300Life excluding health and index-linked and unit-linked0R0310Life excluding health and index-linked and unit-linked0R03300Deposits to cedants0R03301Reinsurance receivables0R03302Receivables (trade, not insurance)0R03303Receivables (trade, not insurance)0R03404Cherter Receivables0R03405Crade Receivables0R03405Crade Receivables0R03405Crade Receivables0R03405	R0080	Property (other than for own use)	545
R0110Equities - listed0R0120Equities - unlisted0R0130Bonds8,527R0140Government Bonds0R0150Corporate Bonds8,527R0160Structured notes0R0170Collateralised securities0R0180Collective Investments Undertakings1,830R0190Derivatives8,119R0200Deposits other than cash equivalents0R0210Other investments0R0220Loans and mortgages0R0220Loans and mortgages0R0220Loans and mortgages to individuals0R0220Other investments0R0220Non-life and health similar to non-life13,403R0220Non-life excluding health13,403R0230Life and health similar to life, excluding health and index-linked and unit-linked0R0330Life end cluath and index-linked and unit-linked0R0330Life index-linked and unit-linked0R0330Life end health similar to life, excluding health and index-linked and unit-linked0R0330Life index-linked and unit-linked0R0330Reinsurance receivables0R0340Non-life excluding health and index-linked and unit-linked0R0340Life index-linked and unit-linked0R0340Life index-linked and unit-linked0R0340Life index-linked and unit-linked0R0340Non-life0R	R0090		0
R0120Equities - unlisted0R0130Bonds8,527R0140Government Bonds0R0150Corporate Bonds8,527R0160Structured notes0R0170Collateralised securities0R0180Collective Investments Undertakings1,830R0190Derivatives8,119R0200Deposits other than cash equivalents0R0210Other investments0R0220Assets held for index-linked and unit-linked contracts0R0220Loans and mortgages0R0220Loans and mortgages0R0220Loans and mortgages0R0220Loans and mortgages0R0220Loans and mortgages0R0220Non-life and health similar to non-life13,403R0220Non-life and health similar to non-life0R0230Life and health similar to non-life0R0230Life and health similar to life, excluding health and index-linked and unit-linked0R0230Life excluding health and index-linked and unit-linked0R0230Life excluding health and index-linked and unit-linked0R0230Life index-linked and unit-linked0R0230Life index-linked and unit-linked0<	R0100	Equities	0
R0130Bonds8,527R0140Government Bonds0R0150Corporate Bonds8,527R0160Structured notes0R0170Collateralised securities0R0180Collective Investments Undertakings1,830R0190Derivatives8,119R0200Deposits other than cash equivalents0R0210Other investments0R0220Assets held for index-linked and unit-linked contracts0R0220Loans and mortgages0R0220Loans and mortgages0R0220Chins and mortgages0R0220Non-life and health similar to non-life0R0220Non-life and health similar to non-life0R0230Life and health similar to life, excluding health and index-linked and unit-linked0R0310Life and health similar to life, excluding health and index-linked and unit-linked0R0330Life excluding health and index-linked and unit-linked0R0340Life excluding health and index-linked and unit-linked0R03	R0110		0
R0140Government Bonds0R0150Corporate Bonds8,527R0160Structured notes0R0170Collateralised securities0R0180Collective Investments Undertakings1,830R0190Derivatives8,119R0200Deposits other than cash equivalents8,743R0210Other investments0R0220Assets held for index-linked and unit-linked contracts0R0220Loans and mortgages0R0220Loans and mortgages0R0220Other lonas and mortgages0R0220Other lonas and mortgages0R0220Other lonas and mortgages0R0220Non-life and health similar to non-life13,403R0220Non-life excluding health13,403R0220Non-life excluding health13,403R0220Non-life excluding health and index-linked and unit-linked0R0330Life excluding health and index-linked and unit-linked0R0340Life excluding health and index-linked and unit-linked0R0350Deposits to cedants0R0360Insurance and intermediaries receivables0R0370Reinsurance (held directly)0R0360Cash and cash equivalents0R0360Cash and cash equivalents0R0360Cash and cash, edivalents0R0360Cash and cash, edivalents or initial fund called up but not yet paid in0R0400Amounts due in respect of	R0120	Equities - unlisted	0
R0150Corporate Bonds8,527R0160Structured notes0R0170Collateralised securities0R0180Collective Investments Undertakings1,830R0190Derivatives8,119R0200Deposits other than cash equivalents8,743R0210Other investments0R0220Assets held for index-linked and unit-linked contracts0R0220Loans and mortgages0R0220Loans and mortgages to individuals0R0220Coher loans and mortgages0R0220Coher loans and mortgages0R0220Coans and mortgages0R0220Coans and mortgages0R0220Coans and mortgages0R0220Coans and mortgages0R0220Coans and mortgages0R0220Coans and mortgages0R0220Non-life excluding health13,403R0220Non-life excluding health13,403R0230Health similar to Infe0R0300Health similar to life, excluding health and index-linked and unit-linked0R0300Life excluding health and index-linked and unit-linked0R0330Life index-linked and unit-linked0R0330Life exclual health similar to life0R0330Life exclual health and index-linked and unit-linked0R0330Reinsurance receivables0R0330Reinsurance receivables0R0330Reinsurance receivables	R0130	Bonds	8,527
R0160Structured notes0R0170Collateralised securities0R0180Collective Investments Undertakings1,830R0190Derivatives8,119R0200Deposits other than cash equivalents8,743R0210Other investments0R0220Assets held for index-linked and unit-linked contracts0R0230Loans and mortgages0R0240Loans and mortgages to individuals0R0250Loans and mortgages0R0260Other loans and mortgages0R0270Reinsurance recoverables from:13,403R0280Non-life and health similar to non-life13,403R0300Health similar to non-life0R0310Life and health similar to life, excluding health and index-linked and unit-linked0R0330Life excluding health and index-linked and unit-linked0R0330Life excluding health and index-linked and unit-linked0R0330Life excluding health and index-linked and unit-linked0R0330Receivables (trade, not insurance)0R0340Receivables (trade, not insurance)0R0340Cash and cash equivalents0R0400Amounts due in respect of own fund items or initial fund called up but not yet paid in0R0400Amounts due in respect of own fund items or initial fund called up but not yet paid in0R0400Amounts due in respect of own fund items or initial fund called up but not yet paid in0R0400Amoun	R0140	Government Bonds	Ű
R0170Collateralised securities0R0180Collective Investments Undertakings1,830R0190Derivatives8,119R0200Deposits other than cash equivalents0R0210Other investments0R0220Assets held for index-linked and unit-linked contracts0R0220Loans and mortgages0R0230Loans and mortgages to individuals0R0240Loans and mortgages to individuals0R0250Loans and mortgages0R0260Other loans and mortgages0R0270Reinsurance recoverables from:13,403R0280Non-life and health similar to non-life13,403R0300Health similar to non-life0R0310Life and health similar to infe, excluding health and index-linked and unit-linked0R0320Life excluding health0R0330Life excluding health and index-linked and unit-linked0R0330Life excluding health and index-linked and unit-linked0R0340Life index-linked and unit-linked0R0350Deposits to cedants0R0360Insurance and intermediaries receivables0R0330Receivables (trade, not insurance)0R0340Amounts due in respect of own fund items or initial fund called up but not yet paid in0R0400Amounts due in respect of own fund items or initial fund called up but not yet paid in10,552R0420Any other assets, not elsewhere shown79 <td>R0150</td> <td>Corporate Bonds</td> <td>· · · · · · · · · · · · · · · · · · ·</td>	R0150	Corporate Bonds	· · · · · · · · · · · · · · · · · · ·
R0180Collective Investments Undertakings1,830R0190Derivatives8,119R0200Deposits other than cash equivalents8,743R0210Other investments0R0220Assets held for index-linked and unit-linked contracts0R0220Loans and mortgages0R0210Loans on policies0R0220Loans and mortgages to individuals0R0220Cother loans and mortgages0R0220Reinsurance recoverables from:13,403R0220Non-life and health similar to non-life13,403R0220Non-life excluding health0R0230Life and health similar to infile0R0230Life and health similar to life, excluding health and index-linked and unit-linked0R0310Life excluding health and index-linked and unit-linked0R0330Life excluding health and index-linked and unit-linked0R0330Life excluding health and index-linked and unit-linked0R0330Life excluding health and index-linked and unit-linked0R0340Life index-linked and unit-linked0R0350Deposits to cedants0R0360Insurance receivables0R0380Receivables (trade, not insurance)0R0400Amounts due in respect of own fund items or initial fund called up but not yet paid in0R0400Amounts due in respect of own fund items or initial fund called up but not yet paid in0R0400Cash and cash equivalents <td< td=""><td></td><td></td><td></td></td<>			
R0190Derivatives8,119R0200Deposits other than cash equivalents8,743R0210Other investments0R0220Assets held for index-linked and unit-linked contracts0R0220Loans and mortgages0R0240Loans and mortgages0R0250Loans and mortgages0R0260Other loans and mortgages0R0270Reinsurance recoverables from:13,403R0280Non-life and health similar to non-life13,403R0290Non-life excluding health13,403R0200Health similar to non-life0R0310Life and health similar to life, excluding health and index-linked and unit-linked0R0320Life and health similar to life, excluding health and index-linked and unit-linked0R0330Life excluding health and index-linked and unit-linked0R0340Life index-linked and unit-linked0R0350Deposits to cedants0R0360Insurance and intermediaries receivables0R0370Reinsurance receivables0R0380Receivables (trade, not insurance)0R0400Amounts due in respect of own fund items or initial fund called up but not yet paid in 00R0400Amounts due in respect of own fund items or initial fund called up but not yet paid in 790			
R0200Deposits other than cash equivalents8,743R0210Other investments0R0220Assets held for index-linked and unit-linked contracts0R0230Loans and mortgages0R0240Loans on policies0R0250Loans and mortgages to individuals0R0260Other loans and mortgages0R0270Reinsurance recoverables from:13,403R0280Non-life and health similar to non-life13,403R0300Health similar to non-life13,403R0310Life and health similar to life, excluding health and index-linked and unit-linked0R0310Life excluding health and index-linked and unit-linked0R0320Health similar to life0R0310Life endex-linked and unit-linked0R0320Reinsurance receivables0R0330Reinsurance and intermediaries receivables0R0340Life index-linked and unit-linked0R0350Deposits to cedants0R0360Insurance and intermediaries receivables0R0360Receivables (trade, not insurance)0R0400Amounts due in respect of own fund items or initial fund called up but not yet paid in0R0400Amounts due in respect of own fund items or initial fund called up but not yet paid in0R0410Cash and cash equivalents79		5	
R0210Other investments0R0220Assets held for index-linked and unit-linked contracts0R0230Loans and mortgages0R0240Loans on policies0R0250Loans and mortgages to individuals0R0260Other loans and mortgages0R0270Reinsurance recoverables from:13,403R0280Non-life and health similar to non-life13,403R0290Non-life excluding health13,403R0300Health similar to non-life0R0310Life and health similar to life, excluding health and index-linked and unit-linked0R0320Life excluding health and index-linked and unit-linked0R0330Life excluding health and index-linked and unit-linked0R0330Life excluding health and index-linked0R0330Life excluding health and index-linked0R0330Life excluding health and index-linked0R0340Life excluding health and index-linked0R0350Deposits to cedants0R0360Insurance receivables0R0370Reinsurance receivables0R0380Receivables (trade, not insurance)0R0400Amounts due in respect of own fund items or initial fund called up but not yet paid in0R0410Cash and cash equivalents79			
R0220Assets held for index-linked and unit-linked contracts0R0230Loans and mortgages0R0240Loans on policies0R0250Loans and mortgages to individuals0R0260Other loans and mortgages0R0270Reinsurance recoverables from:13,403R0280Non-life and health similar to non-life13,403R0300Health similar to non-life13,403R0300Life and health similar to life, excluding health and index-linked and unit-linked0R0310Life excluding health0R0320Life excluding health and index-linked and unit-linked0R0320Life excluding health and index-linked and unit-linked0R0320Life excluding health and index-linked and unit-linked0R0320Life index-linked and unit-linked0R0320Life index-linked and unit-linked0R0320Life index-linked and unit-linked0R0340Life index-linked and unit-linked0R0350Deposits to cedants0R0360Reeinsurance receivables0R0380Receivables (trade, not insurance)0R0400Amounts due in respect of own fund items or initial fund called up but not yet paid in 10,5520R0420Any other assets, not elsewhere shown79			
R0230Loans and mortgages0R0240Loans on policies0R0250Loans and mortgages to individuals0R0260Other loans and mortgages0R0270Reinsurance recoverables from:13,403R0280Non-life and health similar to non-life13,403R0300Health similar to non-life0R0310Life and health similar to life, excluding health and index-linked and unit-linked0R0320Life excluding health and index-linked and unit-linked0R0320Life excluding health and index-linked and unit-linked0R0320Life index-linked and unit-linked0R0330Life index-linked and unit-linked0R0340Life index-linked and unit-linked0R0350Deposits to cedants0R0360Insurance and intermediaries receivables0R0360Receivables (trade, not insurance)0R0360Qwn shares (held directly)0R0400Amounts due in respect of own fund items or initial fund called up but not yet paid in 10,5520R0410Cash and cash equivalents79			
R0240Loans on policies0R0250Loans and mortgages to individuals0R0260Other loans and mortgages0R0270Reinsurance recoverables from:13,403R0280Non-life and health similar to non-life13,403R0290Non-life excluding health13,403R0300Health similar to non-life0R0310Life and health similar to life, excluding health and index-linked and unit-linked0R0320Health similar to life, excluding health and index-linked and unit-linked0R0330Life index-linked and unit-linked and unit-linked0R0330Life index-linked and unit-linked0R0330Deposits to cedants0R0340Insurance and intermediaries receivables0R0350Receivables (trade, not insurance)0R0360Amounts due in respect of own fund items or initial fund called up but not yet paid in Cash and cash equivalents0R0400Any other assets, not elsewhere shown79			
R0250Loans and mortgages to individuals0R0260Other loans and mortgages0R0270Reinsurance recoverables from:13,403R0280Non-life and health similar to non-life13,403R0290Non-life excluding health13,403R0300Health similar to non-life0R0310Life and health similar to life, excluding health and index-linked and unit-linked0R0330Life and health similar to life0R0330Life excluding health and index-linked and unit-linked0R0330Life excluding health and index-linked and unit-linked0R0330Life excluding health and index-linked and unit-linked0R0330Life index-linked and unit-linked0R0340Life index-linked and unit-linked0R0350Deposits to cedants0R0360Insurance and intermediaries receivables0R0370Reinsurance receivables0R0380Receivables (trade, not insurance)0R0400Amounts due in respect of own fund items or initial fund called up but not yet paid in0R0410Cash and cash equivalents79			
R0260Other loans and mortgages0R0270Reinsurance recoverables from:13,403R0280Non-life and health similar to non-life13,403R0290Non-life excluding health13,403R0300Health similar to non-life0R0310Life and health similar to life, excluding health and index-linked and unit-linked0R0320Health similar to life0R0330Life excluding health and index-linked and unit-linked0R0330Life excluding health and index-linked and unit-linked0R0330Life excluding health and index-linked and unit-linked0R0340Life index-linked and unit-linked0R0350Deposits to cedants0R0360Insurance and intermediaries receivables0R0370Reinsurance receivables0R0380Receivables (trade, not insurance)0R0400Amounts due in respect of own fund items or initial fund called up but not yet paid in0R0410Cash and cash equivalents79			
R0270Reinsurance recoverables from:13,403R0280Non-life and health similar to non-life13,403R0290Non-life excluding health13,403R0300Health similar to non-life0R0310Life and health similar to life, excluding health and index-linked and unit-linked0R0320Health similar to life0R0330Life excluding health and index-linked and unit-linked0R0330Life excluding health and index-linked and unit-linked0R0340Life index-linked and unit-linked0R0350Deposits to cedants0R0360Insurance and intermediaries receivables0R0370Reinsurance receivables0R0380Receivables (trade, not insurance)0Own shares (held directly)00R0400Amounts due in respect of own fund items or initial fund called up but not yet paid in 10,5520R0420Any other assets, not elsewhere shown79			
R0280Non-life and health similar to non-life13,403R0290Non-life excluding health13,403R0300Health similar to non-life0R0310Life and health similar to life, excluding health and index-linked and unit-linked0R0320Health similar to life0R0330Life excluding health and index-linked and unit-linked0R0330Life excluding health and index-linked and unit-linked0R0340Life index-linked and unit-linked0R0350Deposits to cedants0R0360Insurance and intermediaries receivables0R0370Reinsurance receivables0R0380Receivables (trade, not insurance)0R0400Amounts due in respect of own fund items or initial fund called up but not yet paid in0R0410Cash and cash equivalents10,552R0420Any other assets, not elsewhere shown79		5 5	-
R0290Non-life excluding health13,403R0300Health similar to non-life0R0310Life and health similar to life, excluding health and index-linked and unit-linked0R0320Health similar to life0R0330Life excluding health and index-linked and unit-linked0R0340Life index-linked and unit-linked0R0350Deposits to cedants0R0360Insurance and intermediaries receivables0R0370Reinsurance receivables0R0380Receivables (trade, not insurance)0R0400Amounts due in respect of own fund items or initial fund called up but not yet paid in0R0410Cash and cash equivalents0R0420Any other assets, not elsewhere shown79			
R0300Health similar to non-life0R0310Life and health similar to life, excluding health and index-linked and unit-linked0R0320Health similar to life0R0330Life excluding health and index-linked and unit-linked0R0340Life index-linked and unit-linked0R0350Deposits to cedants0R0360Insurance and intermediaries receivables0R0370Reinsurance receivables0R0380Receivables (trade, not insurance)0R0390Own shares (held directly)0R0400Amounts due in respect of own fund items or initial fund called up but not yet paid in 10,5520R0420Any other assets, not elsewhere shown79			
R0310Life and health similar to life, excluding health and index-linked and unit-linked0R0320Health similar to life0R0320Life excluding health and index-linked and unit-linked0R0330Life excluding health and index-linked and unit-linked0R0340Life index-linked and unit-linked0R0350Deposits to cedants0R0360Insurance and intermediaries receivables0R0370Reinsurance receivables0R0380Receivables (trade, not insurance)0R0390Own shares (held directly)0R0400Amounts due in respect of own fund items or initial fund called up but not yet paid in 10,5520R0420Any other assets, not elsewhere shown79		5	
R0320Health similar to life0R0330Life excluding health and index-linked and unit-linked0R0340Life index-linked and unit-linked0R0350Deposits to cedants0R0360Insurance and intermediaries receivables0R0370Reinsurance receivables0R0380Receivables (trade, not insurance)0R0390Own shares (held directly)0R0400Amounts due in respect of own fund items or initial fund called up but not yet paid in0R0410Cash and cash equivalents10,552R0420Any other assets, not elsewhere shown79			
R0330Life excluding health and index-linked and unit-linked0R0340Life index-linked and unit-linked0R0340Life index-linked and unit-linked0R0350Deposits to cedants0R0360Insurance and intermediaries receivables0R0370Reinsurance receivables0R0380Receivables (trade, not insurance)0R0390Own shares (held directly)0R0400Amounts due in respect of own fund items or initial fund called up but not yet paid in Cash and cash equivalents0R0420Any other assets, not elsewhere shown79			
R0340Life index-linked and unit-linked0R0350Deposits to cedants0R0360Insurance and intermediaries receivables0R0370Reinsurance receivables0R0380Receivables (trade, not insurance)0R0390Own shares (held directly)0R0400Amounts due in respect of own fund items or initial fund called up but not yet paid in0R0410Cash and cash equivalents10,552R0420Any other assets, not elsewhere shown79			-
R0350Deposits to cedants0R0360Insurance and intermediaries receivables0R0370Reinsurance receivables0R0380Receivables (trade, not insurance)0R0390Own shares (held directly)0R0400Amounts due in respect of own fund items or initial fund called up but not yet paid in0R0410Cash and cash equivalents10,552R0420Any other assets, not elsewhere shown79		-	
R0360Insurance and intermediaries receivables0R0370Reinsurance receivables0R0380Receivables (trade, not insurance)0R0390Own shares (held directly)0R0400Amounts due in respect of own fund items or initial fund called up but not yet paid in0R0410Cash and cash equivalents10,552R0420Any other assets, not elsewhere shown79			
R0380Receivables (trade, not insurance)0R0390Own shares (held directly)0R0400Amounts due in respect of own fund items or initial fund called up but not yet paid in0R0410Cash and cash equivalents10,552R0420Any other assets, not elsewhere shown79			
R0390Own shares (held directly)0R0400Amounts due in respect of own fund items or initial fund called up but not yet paid in0R0410Cash and cash equivalents10,552R0420Any other assets, not elsewhere shown79	R0370	Reinsurance receivables	0
R0390Own shares (held directly)0R0400Amounts due in respect of own fund items or initial fund called up but not yet paid in0R0410Cash and cash equivalents10,552R0420Any other assets, not elsewhere shown79	R0380	Receivables (trade, not insurance)	0
R0400Amounts due in respect of own fund items or initial fund called up but not yet paid in0R0410Cash and cash equivalents10,552R0420Any other assets, not elsewhere shown79	R0390		
R0410Cash and cash equivalents10,552R0420Any other assets, not elsewhere shown79	R0400	Amounts due in respect of own fund items or initial fund called up but not yet paid in	0
R0420 Any other assets, not elsewhere shown 79	R0410		10,552
R0500 Total assets 51,798	R0420	Any other assets, not elsewhere shown	
	R0500	Total assets	51,798

	Liabilities
R0510	Technical provisions – non-life
R0520	Technical provisions – non-life (excluding health)
R0530	
R0540	Best Estimate
R0550	
R0560	5
R0570	TP calculated as a whole
R0580	Best Estimate
R0590	Risk margin
R0600	Technical provisions - life (excluding index-linked and unit-linked)
R0610	Technical provisions - health (similar to life)
R0620	TP calculated as a whole
R0630	Best Estimate
R0640	Risk margin
R0650	Technical provisions – life (excluding health and index-linked and unit-linked)
R0660	TP calculated as a whole
R0670	Best Estimate
R0680	Risk margin
R0690	Technical provisions – index-linked and unit-linked
R0700	TP calculated as a whole
R0710	
R0720	5
R0740	5
R0750	I
R0760	
R0770	
R0780	
	Derivatives
	Debts owed to credit institutions
	Financial liabilities other than debts owed to credit institutions
R0820	
R0830	
R0840	
	Subordinated liabilities Subordinated liabilities not in Basic Own Funds
R0860	
R0870	Any other liabilities, not elsewhere shown
R0880 R0900	-
1.0700	

R1000 Excess of assets over liabilities

Solvency II value
C0010
21,100
21,100
0
19,269
1,831
0
0
0
0
0
0
0
0
0
0
0
0
0
0
0
0
0
0
0
0
123
10,313
0
0
0
0
4,637
0
0
0
18
36,191
15,607

P.05.01.02.01 - Premiums, claims and expenses by line of business - Table 1

				Line of Busi	ness for: non-life insuran	ice and reinsurance oblig	ations (direct business an	d accepted proportiona	l reinsurance)				Line	of Business for: accepted	d non-proportional reinsur	ance	
	Medical expense insurance	Income protection insurance	Workers' compensation insurance	Motor vehicle liability Insurance	Other motor insurance	Marine, aviation and transport insurance	Fire and other damage to property insurance	General liability insurance	Credit and suretyship insurance	Legal expenses insurance	Assistance	Miscellaneous financial loss	Health	Casualty	Marine, aviation, transport	Property	⊤otal
	C0010	C0020	00030	C0040	C0050	00060	C0070	C0080	C0090	00100	C0110	C0120	C0130	C0140	C0150	C0160	00200
Premiums written R0110 Gross - Direct Business	0	0			0	0	6 700	5.007	3.643	500	~	21.466					36,248
R0110 Gross - Direct business R0120 Gross - Proportional reinsurance accepted	0	ň	0	ň	0	0	0,739	5.00/	6,040	200	<u>20</u>	21,400			i		0
R0130 Gross - Non-proportional reinsurance accepted													0	0	0	0	0
R0140 Reinsurers' share	0	0	0	0	0	0	10,464	9,174	2,363	8,328	36	30.632	0	0	0	0	60,996
R0200 Net Premiums earned	0	0	0	0	0	0	-4.725	+3.287	180	+7.740	-10	-9.166	0	0	0	0	-24.748
R0210 Gross - Direct Business	0	0	0	0	0	0	2,301	1,667	1,548	588	18	15,749					21,872
R0220 Gross - Proportional reinsurance accepted		0	0	0	0	0	0	0	0	0	0	0		L	I		0
R0230 Gross - Non-proportional reinsurance accepted R0240 Reinsurers' share	0	0	-	0	-	0	1 002	1.647	1.415	0.000		13 570	0	0	0	0	26.866
R0240 Reinsurers snare R0300 Net	0	0	0	0	0	0	419	20	1.415	-7.740	-5	2,179	0	0	0	0	-4.994
Claims incurred																	
R0310 Gross - Direct Business R0320 Gross - Proportional reinsurance accepted	0	0	0	0	0	0	870	1.064	1.468	1.476	3	13,404			!		18,284
R0320 Gross - Proportional reinsurance accepted R0330 Gross - Non-proportional reinsurance accepted	0		0			0		0		0			0	0	0	0	4
R0340 Reinsurers' share	0	0	0	0	0	0	1.182	1,438	1.164	2,995	10	9,924	ő	ŏ	ő	ő	16,713
R0400 Net	0	0	0	0	0	0	-312	-374	303	-1.519	-7	3,480	0	0	0	0	1.571
Changes in other technical provisions R0410 Gross - Direct Business	0	0	0		0	0	0	0	0	0	0	(01					601
R0420 Gross - Proportional reinsurance accepted	0	ő	0	ő	ů	0	0	0	ů	0	Ő	-601					-601
R0430 Gross - Non- proportional reinsurance accepted			1	i	· · · · ·		· · · · · · · · · · · · · · · · · · ·		1			i <u> </u>	0	0	0	0	ð
R0440 Reinsurers'share R0500 Net	0	0	0	0	0	0	0	0	0	0	0	0	0	0	0	0	0
R0550 Expenses incurred			, U	, , , , , , , , , , , , , , , , , , ,		, U	202	202	170	-4 722		-501					-601
R1200 Other expenses				i		, , , , , , , , , , , , , , , , , , ,	555		1/0		<u> </u>	A1767					0
R1300 Total expenses			1	1					1			11			1		+2.245

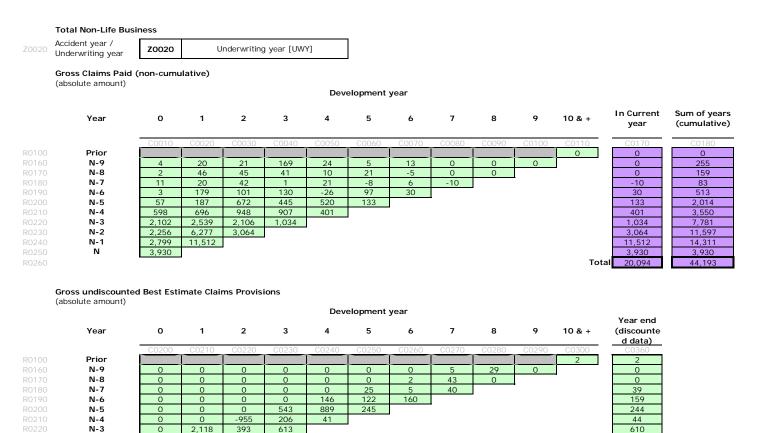
P.05.02.01 - Premiums, claims and expenses by country

Construction Construction<			Home Country Top 5 countries (by amount of gross premiums written) - non-life obligations Total Top 5 and home country												
0010 Image: inter inter intervention 0010															
Presidence written COORD COORD <thcoord< th=""> COORD COORD</thcoord<>			C0010						C0070						
Penniums writen	R0010														
0110 Cross - Direct Business 0 13.814 17.0268 2.126 679 1.150 35.048 120 Cross - Mary proportional reinsurance accepted 0			C0080	C0090	C0100	C0110	C0120	C0130	C0140						
01:00 0rise - Proprint leinnunce accepted 0															
0130 crise - Non-propriorial resurance accepted 0 </td <td>R0110</td> <td>Gross - Direct Business</td> <td>-</td> <td></td> <td></td> <td></td> <td></td> <td></td> <td></td>	R0110	Gross - Direct Business	-												
0110 Description 0 26,122 25,460 3,166 1,600 2,233 99,617 000 Perminance accepted 0 12,318 9,402 -1,040 -221 -1,089 2,355 99,617 0010 Constraints earned 0	R0120	Gross - Proportional reinsurance accepted	0	0	0	0	0	0	0						
0.000 Nati 0 12,318 9,402 1,040 -721 1,080 723 0.011 Cross - Direct Business 0 9,717 8,730 1,449 507 709 21,527 0.020 Cross - Direct Business 0 9,717 8,730 1,449 507 709 21,527 0.020 Cross - Direct Business 0 15,536 7,741 1,840 1,025 631 26,572 0.020 Cross - Non-proportional reinsurance accepted 0 <	R0130	Gross - Non-proportional reinsurance accepted	0	0	0	0	0	0	0						
Premiums eared I	R0140	Reinsurers' share	0	26,152	25,460	3,166	1,600	2,238	58,617						
Premiums eared I	R0200	Net	0	-12,318	-8,402	-1,040	-721	-1,088	-23,569						
BC210 Gross - Direct Buildiness 0 2,727 8,790 1,498 807 709 21,522 Cross - Nex-Propriotine latinum caccepted 0				/				_,							
B0220 Gross - Proputinal reinsurance accepted 0 <td>R0210</td> <td></td> <td>0</td> <td>9 717</td> <td>8 790</td> <td>1 498</td> <td>807</td> <td>709</td> <td>21 522</td>	R0210		0	9 717	8 790	1 498	807	709	21 522						
0.2000 Notes Construction 0			-												
Cold Residue 0 15,556 7,241 1,840 1,025 831 26,572 Claims incurred 0 15,556 7,241 1,840 1,025 831 26,572 Claims incurred 0 5,518 1,550 342 -217 -122 -5,049 Claims incurred 0 5,528 1,550 342 -217 -122 -5,049 Changes in other technical provisions 0 </td <td></td> <td></td> <td>,</td> <td></td> <td></td> <td></td> <td></td> <td></td> <td></td>			,												
No.00 Net 0 4,518 1,550 3,42 2,17 1,22 5,549 6010 Gress - Prect builness 0 9,554 5,229 1,346 607 340 17,776 6010 Gress - Prect builness 0															
Claims incurred Claims incurred Claims incurred Claims incurred R010 Gross - Priors Divent Busines 0 0,554 5,229 1,346 607 140 17,776 R010 Gross - Proprior Divent Ireisurance accepted 0															
AD10 Gross - Direct Business 0 9,554 5,229 1,346 607 340 17,776 R030 Gross - Non-troportional reinsurance accepted 0	K0300		0	-2,910	1,550	-342	-21/	-122	-5,049						
B020 Gross - Propriorial reinsurance accepted 0 0 0 0 0 0 0 R030 Gross - Non-propriorial reinsurance accepted 0 8,114 4,979 1,430 869 633 16,135 R040 Net 0 1,144 4,979 1,440 869 633 16,135 R040 Net 0 0 0 0 0 0 0 0 R040 Net 0 <	00010			0.554	F 020	1.246	607	240	17.776						
No.300 Gross - Mon-proportional reinsurance accepted 0 0 0 0 0 0 0 0 Note Changes in other technical provisions 0 1,440 950 -145 -262 -344 1,640 Rote Changes in other technical provisions 0 1,440 950 -145 -262 -344 1,640 Rote Changes in other technical provisions 0 -601 0 0 -601 0 0 -601 0 0 -601 0<															
B0340 Reingurers' share 0 8,14 4,979 1,490 869 683 16,136 Changes in other technical provisions 0 1,440 950 -145 -262 -344 1,640 R010 Gross - Direct Business 0 </td <td></td> <td></td> <td></td> <td></td> <td></td> <td></td> <td></td> <td></td> <td></td>															
Net 0 1,440 950 -145 -262 -344 1,640 R0110 Gross - Direct Business 0 1,640 950 -145 -262 -344 1,640 R0120 Gross - Direct Business 0 4601 0			-	-	-	-	-	-							
Changes in other technical provisions Images in other technical provisions Images in other technical provisions R0410 Gross - Direct Builiness 0 -0 0															
R0410 Gross - Propriodial relisivance accepted 0 -601 0 0 0 -601 R0420 Gross - Non-proportional relisivance accepted 0	R0400	Net	0	1,440	950	-145	-262	-344	1,640						
R0420 Gross - Froportional reinsurance accepted 0 </td <td></td> <td>Changes in other technical provisions</td> <td></td> <td></td> <td></td> <td></td> <td></td> <td></td> <td></td>		Changes in other technical provisions													
R0430 Cross - Non-proportional reinsurance accepted 0 <th< td=""><td>R0410</td><td>Gross - Direct Business</td><td>0</td><td>-601</td><td>0</td><td>0</td><td>0</td><td>0</td><td>-601</td></th<>	R0410	Gross - Direct Business	0	-601	0	0	0	0	-601						
R0430 Gross - Non- proportional reinsurance accepted 0 <t< td=""><td></td><td></td><td>0</td><td>0</td><td>0</td><td>0</td><td>0</td><td>0</td><td></td></t<>			0	0	0	0	0	0							
R0440 Reinsurers/share 0	R0430		0	0	0	0	0	0	0						
Note 0 -601 0 0 0 -601 N0550 Expenses incurred 0 439 0 0 439 R100 Total expenses															
O 439 O O O A39 R1200 Other expenses 0 439 0 0 439 R1200 Total expenses 0 0 0 0 0 R1200 Total expenses 0 0 0 0 0 R1200 ColsO			-			-		-							
R1200 Other expenses 0 R1300 Total expenses 0 R1300 Total expenses 0 R1400 Image: Construction of the construction o			-					-							
R1300 Total expenses 439 R1300 Total expenses 439 R1300 Total expenses 439 R1300 Total expenses 439 R1300 Total expenses Total Top 5 and home country. R1400 Col150 Col170 Col180 Col180 Col170 Col100 Premiums written Total Top 5 and home country. R1400 Cols0 Col170 Col100 Col100 Col100 Col200															

P.17.01.02 - Non-Life Technical Provisions

	[Direct business and accepted proportional reinsurance											A	ccepted non-prop	ortional reinsurance	1	
	Medical expense insurance	Income protectionin surance	Workers' compensatio n insurance	Motor vehicle liability insurance	Other motor insurance	Marine, aviation and transport insurance	Fire and other damage to property insurance	General liability insurance	Credit and suretyship insurance	Legal expenses insurance	Assistance	Miscellaneou s financial loss	Non- proportional health reinsurance	Non- proportional casualty reinsurance	Non-proportional marine, aviation and transport reinsurance	Non- proportional property reinsurance	Total Non-Life obligation
	C0020	C0030	C0040	C0050	00060	C0070	00080	C009C	C0100	C0110	C0120	C0130	00140	C0150	C0160	C0170	CO 180
R001C Technical provisions calculated as a whole	0	0	0	C	0	0	0	0	0	0	0	С	0	0	0	0	0
R005C Total Recoverables from reinsurance/SPV and Finite Re after the adjustment for expected	0	0	0	С	0	0	0	0	0	0	0	С	0	0	0	0	0
losses due to counterparty default associated to TP as a whole		-	-	-		-	-			-	-		-	-	-		-
Technical provisions calculated as a sum of BE and RM Best estimate																	
Premium provisions																	
R006C Gross	0	0	0	С	0	0	2.991	3.945	371	-5.931	-9	6.324	0	0	1 0	0	7,691
Dot ac Total recoverable from reinsurance/SPV and Finite Re after the adjustment for expected	-	-	0	6	0	0	4.062	4,840	1,399	159	0	46	0	-	0	-	10,506
losses due to counterparty default	0	U	0	L	U	0		1			U		0	0	0	U	
R015C Net Best Estimate of Premium Provisions	0	0	0	C	0	0	-1,071	-895	-1,027	-6,090	-9	6,278	0	0	0	0	-2,815
Claims provisions		-		-			000	4.400	000	2.404		5.405			-		11 570
R016C Gross Total recoverable from reinsurance/SPV and Finite Re after the adjustment for expected	0	U	U	L	U	0	268	1,480	929	3,484	11	5,406	0	U	0	U	11,578
R024C losses due to counterparty default	0	0	0	C	0	0	107	1,210	853	598	0	130	0	0	0	0	2,897
R025C Net Best Estimate of Claims Provisions	0	0	0	C	0	0	161	270	76	2.887	11	5.276	0	0	0	0	8.681
R026C Total Best estimate - gross	Ō	Ō	ō	Č	Ö	Õ	3,258	5,425	1,301	-2,447	2	11,730	Õ	ō	ō	Ö	19,269
R027C Total Best estimate - net	0	0	0	C	0	0	-910	-625	-952	-3,203	2	11,554	0	0	0	0	5,866
R028C Risk margin	0	0	0	С	0	0	243	341	120	164	1	962	0	0	0	0	1,831
Amount of the transitional on Technical Provisions																	
R029C Technical Provisions calculated as a whole	0	0	0	C	0	0	0	0	0	0	0	C	0	0	0	0	0
R030C Best estimate R031C Risk margin	0	U	Ŭ	L L	U U	0	0	0	Ŭ	0	0	Ľ	0	0	Ň	<u> </u>	Ŭ
Technical provisions - total						- 0	- 0						- 0				
	0	0	0	С	0	0	3.501	5.766	1.421	-2.283	3	12.692	0	0	0	0	21.100
Recoverable from reinsurance contract/SPV and Finite Re after the adjustment for	-	-	0	0	0		4,169	6,050	2,252	756	-	176	0	-	0	-	13,403
	0	U	0	L	0	U	-				U		U	U	U	U	
R034C Technical provisions minus recoverables from reinsurance/SPV and Finite Re - total	Ö	0	Ö	C	Ö	Ö	-667	-283	-832	-3.039	3	12.516	Ö	0	Ō	Ó	7.697

P.19.01.21 - Non-life Insurance Claims Information (simplified template for the public disclosure)



1,936

4,611

3,933

11.578

Total

R0240 R0250 N-2

N-1 N 4,461

7,269

559

1,961

3,263

4,688

R0260

P.23.01.01 - Own funds

		Total	Tier 1 - unrestricted	Tier 1 - restricted	Tier 2	Tier 3
		C0010	C0020	C0030	C0040	C0050
	Basic own funds before deduction for participations in other financial sector as foreseen in article 68 of Delegated					
R0010	Ordinary share capital (gross of own shares)	44	44		0	
R0030	Share premium account related to ordinary share capital	8,414	8,414		0	
R0040	Iinitial funds, members' contributions or the equivalent basic own - fund item for mutual and mutual-type undertakings	0	0		0	
R0050	Subordinated mutual member accounts	0		0	0	0
	Surplus funds	0	0			
	Preference shares	0		0	0	0
	Share premium account related to preference shares	0		0	0	0
	Reconciliation reserve	7,149	7,149			
	Subordinated liabilities	0		0	0	0
	An amount equal to the value of net deferred tax assets	0				0
R0180	Other own fund items approved by the supervisory authority as basic own funds not specified above	0	0	0	0	0
	Own funds from the financial statements that should not be represented by the reconciliation reserve and do not meet					
	the criteria to be classified as Solvency II own funds					
R0220	Own funds from the financial statements that should not be represented by the reconciliation reserve and do not meet the criteria to	0				
ROZZO	be classified as Solvency II own funds			!		
	Deductions					
	Deductions for participations in financial and credit institutions	0	0	0	0	0
R0290	Total basic own funds after deductions	15,607	15,607	0	0	0
	Ancillary own funds					
R0300	Unpaid and uncalled ordinary share capital callable on demand	0			0	
R0310	Unpaid and uncalled initial funds, members' contributions or the equivalent basic own fund item for mutual and mutual - type	0			0	
	undertakings, callable on demand					
	Unpaid and uncalled preference shares callable on demand	0			0	0
	A legally binding commitment to subscribe and pay for subordinated liabilities on demand	0			0	0
R0340	Letters of credit and guarantees under Article 96(2) of the Directive 2009/138/EC	0			0	0
	Letters of credit and guarantees other than under Article 96(2) of the Directive 2009/138/EC Supplementary members calls under first subparagraph of Article 96(3) of the Directive 2009/138/EC	0			0	U
	Supplementary members calls other than under first subparagraph of Article 96(3) of the Directive 2009/138/EC	0			0	0
	Supprementary members cans - other than under inst supparagraph of Article 96(3) of the Directive 2009/138/EC	0			0	0
	Total ancillary own funds	0			0	0
K0400	Available and eligible own funds	0			0	
P0500	Total available own funds to meet the SCR	15,607	15.607	0	0	0
	Total available own funds to meet the MCR	15,607	15,607	0	0	
	Total eligible own funds to meet the SCR	15,607	15,607	0	0	0
	Total eligible own funds to meet the MCR	15,607	15,607	0	0	
R0580		11,777	13,007		V	
R0600		3,288				
	Ratio of Eligible own funds to SCR	1.3252		1		
	Ratio of Eligible own funds to MCR	4.7462		† 		
1.0040	Radio of Englishe own rando to Pierk	1./ 102				
	Reconciliation reserve	C0060				
		00000				

- Reconciliation reserve

 R0700
 Excess of assets over liabilities

 R0710
 Own shares (held directly and indirectly)

 R0720
 Foreseeable dividends, distributions and charges

 R0730
 Other basic own fund items

 R0740
 Adjustment for restricted own fund items in respect of matching adjustment portfolios and ring fenced funds

 R0760
 Reconciliation reserve

 Expected profits
 Evented profits

- R0770 Expected profits included in future premiums (EPIFP) Life business
 R0780 Expected profits included in future premiums (EPIFP) Non- life business
 R0790 Total Expected profits included in future premiums (EPIFP)

15,607		
0		
0		
8,458		
0		
7,149		
0		
4,452		
4,452		

S.25.01.01.SF - Solvency Capital Requirement - for undertakings on Standard Formula

Z0010

R0010 R0020 R0030 R0040 R0050 R0060 R0070 R0100

R0120 R0130 R0140 R0150 Article 112

	Net solvency capital requirement	Gross solvency capital requirement	Allocation from adjustments due to RFF and Matching adjustments portfolios
	C0030	C0040	C0050
) Market risk	2,533,678	2,533,678	0
) Counterparty default risk	1,874,028	1,874,028	0
D Life underwriting risk			0
) Health underwriting risk			0
) Non-life underwriting risk	9,098,480	9,098,480	0
Diversification	-2,385,707	-2,385,707	
) Intangible asset risk	0	0	
) Basic Solvency Capital Requirement	11,120,479	11,120,479	
Calculation of Solvency Capital Requirement	C0100	_	
) Adjustment due to RFF/MAP nSCR aggregation			
) Operational risk	656,156		
) Loss-absorbing capacity of technical provisions	0		
) Loss-absorbing capacity of deferred taxes			
) Capital requirement for business operated in accordance with Art. 4 of Directive 2003/41/EC			

- R0160 Capital requirement for business operated in accordance with Art. 4 of Directive 2003/41/EC
- R0200 Solvency Capital Requirement excluding capital add-on
- R0210 Capital add-on already set
- R0220 Solvency capital requirement Other information on SCR
- R0400 Capital requirement for duration-based equity risk sub-module
- R0410 Total amount of Notional Solvency Capital Requirements for remaining part
- R0420 Total amount of Notional Solvency Capital Requirements for ring fenced funds R0430 Total amount of Notional Solvency Capital Requirements for matching adjustment portfolios
- R0440 Diversification effects due to RFF nSCR aggregation for article 304
- R0450 Method used to calculate the adjustment due to RFF/MAP nSCR aggregation
- R0460 Net future discretionary benefits

656,156				
0				
11,776,635				
11,776,635				
4 No odivetne ent				
4 - No adjustment				

No